ATTN: Japanese Language Program at Kawauchi Students

- -A Tohoku-dai ID is necessary to take Japanese Language Program classes. If you have not received your ID, please contact your department.
- -Please carefully read the Guide on the pages below before applying for a Nihongo ID.
- -You must log in to the campus network to apply for a Nihongo ID. (Please remember to enable the VPN service in your device settings.) You can apply for the Nihongo ID from overseas.

Campus wi-fi

https://www.dc.tohoku.ac.jp/guide/wifi/wifi-e.html

VPN service

https://www.tains.tohoku.ac.jp/contents/remote/vpnstudent.html

-Access the following URL from the campus network to log in to the academic affairs system and apply for a Nihongo ID.

https://jlpk.bureau.tohoku.ac.jp/entry/

- Both online and in-person classes for the Japanese Language Program at Kawauchi use Google Classroom. When attending in-person classes, please comply with Tohoku University's Emergency Action Plan (BCP).
- -Check the Google Classroom codes of the classes you want to take on the Japanese Language Program website and join the Classroom.

https://www.jlpk.ihe.tohoku.ac.jp/files/JLPK/classroomcode.pdf



-We will answer your inquiries by email.

If you inquire after 16:00 (JST) or on a holiday, we will respond on the next business day. Depending on the content of the inquiry, it may take us a while to answer. Thank you for your patience. (We cannot answer inquiries about the Tohoku-dai ID or campus network.)

-Please read the Enrollment Guide, which will be updated as needed, on the Japanese Language Program website.

Japanese Language Program website https://www.jlpk.ihe.tohoku.ac.jp/program/

Tohoku University Online Class Guide https://sites.google.com/view/teleclass-tohoku/forstudents

Institute for Excellence in Higher Education Tohoku University

A Guide to the Tohoku University Japanese Language Program at Kawauchi (Updated April 19, 2024)

First Term, AY 2024 Tohoku University Institute for Excellence in Higher Education

The Institute for Excellence in Higher Education offers the Japanese Language Program for International Students to improve the Japanese language proficiency of foreign students and researchers at Tohoku University, and other universities in Sendai. We hope that it will facilitate your everyday activities and research. There are a variety of classes, from beginner to advanced levels, so you can study at the Japanese level appropriate for you.

Table of Contents

| Nihongo ID Application/Class Registration | |
|---|------------|
| 2. Notes on Attending Class | |
| 3. Orientation video | |
| 4. Level and Subject Codes | 6 |
| 5. Grading and Progression System | 7 |
| 6. Eligibility for Classes | 9 |
| 7. Subjects and Timetable by level | 10 |
| Level 1 (Beginning) | 10 |
| Level 2 (Basic) | 1 1 |
| Level 3 (Pre-Intermediate) | 12 |
| Level 4 (Intermidiate) | 13 |
| Level 5 (Upper-Intermediate) | 14 |
| Level 6 (Advanced) | 15 |
| Level 0∼6 Co-Learning Seminar List | 16 |
| 8. Class Schedule by level | 17 |
| 9. Contact Information | 20 |
| 10. Kawauchi Campus Map | 21 |
| 11. Classroom Locations | 22 |

Both online and in-person classes for the Japanese Language Program at Kawauchi use Google Classroom.

Program Term April 8 (Mon.) to August 5 (Mon.)

The schedule may change due to the novel coronavirus pandemic. We ask for your understanding and cooperation.

Nihongo ID Application/Class Registration Schedule BE SURE TO REGISTER DURING THE REGISTRATION PERIOD!

First Semester: April 8 (Mon.) through August 5 (Mon.)

Nihongo ID Application Period: March 22 (Fri.) – April 22 (Mon.)

Class Registration Period: April 18 (Thu.) - May 7 (Tue.)

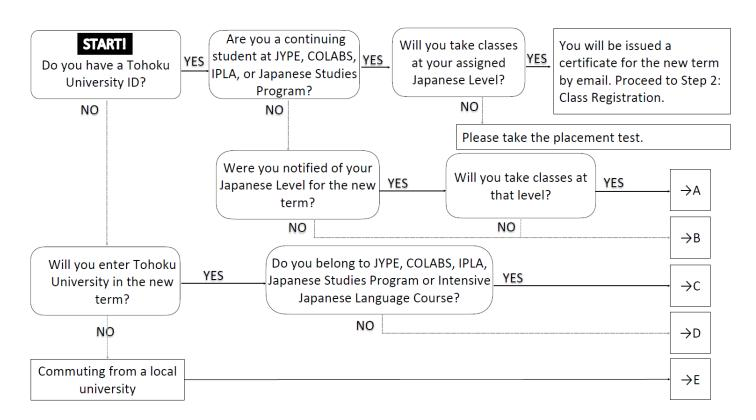
2th Quarter: June 4 (Tue.) through August 5 (Mon.)

(Courses in the latter half of the term)

Nihongo ID Application Period: May 24 (Fri.) – May 30 (Thu.) Class Registration Period: May 27 (Mon.) – June 7 (Fri.)

Deadlines for dropping classes are as follows. Term-long Classes: May 31 (Fri.) Half-term Classes (first part of the term): May 10 (Fri.) Half-term Classes (second part of the term): June 21 (Fri.)

Nihongo ID Application/Class Registration



※ You require a Nihongo ID and certificate for the current term to take classes. You cannot use your Nihongo ID from the previous term.

Step 1 : Nihongo ID Application

March 22 (Fri.) - April 22 (Mon.)

(Courses in the latter half of the term: May 24 (Fri.) -

May 30 (Thu.))

PT=Placement test

*It may take a few days to issue the Japanese language program ID and level certificate. Please acquire them well before the deadline.

A (enrolled at TU, have an assigned Japanese level, will not take the PT):

(1) Log in to the academic affairs system from the on-campus network to apply for a Nihongo ID

URL: https://jlpk.bureau.tohoku.ac.jp/entry/

- *Please be sure to register your Nihongo ID from the previous term and password with the system.
- (2) You will receive a Nihongo ID and Excel file by email. The Excel file is for those who are taking the placement test, so you need not submit it.
- (3) Later, you will be sent a certificate showing your Japanese level for the new term.
- (4) After the term starts, please perform Step 2.

B-1 (enrolled at TU, beginner, will not take the PT):

(1) Log in to the academic affairs system from the on-campus network to apply for a Nihongo ID.

URL: https://jlpk.bureau.tohoku.ac.jp/entry/

- *Please be sure to choose "beginner" at the question 12 on the system.
- (2) You will receive a Nihongo ID by email. Please complete the preparatory assignment on the website below before the start of classes.

URL: https://www.ihe.tohoku.ac.jp/SJLE/kana/

- (3) Later, you will receive a Level 1 (beginner) certificate by email.
- (4) After the term starts, please perform Step 2.

B-2 (enrolled at TU, studied Japanese before, will take the PT):

(1) Log in to the academic affairs system from the on-campus network to apply for a Nihongo ID.

URL: https://jlpk.bureau.tohoku.ac.jp/entry/

- * If you have a Nihongo ID and password from the previous term, please be sure to register them with the system.
- (2) You will receive a Nihongo ID and Excel file by email. You will also be provided a link to information on the placement test.
- (3) Take the online placement test.
- (4) Enter your test results in the Excel file and send it to the provided email address.
- (5) You will be sent a certificate showing your Japanese level. If you were notified of a level for the new term, but also have a level determined by your test result, your level will be whichever is higher.
- (6) After the term starts, please perform Step 2.

C-1 (not yet enrolled at TU, beginner, participating in the above programs, will not take the PT):

(1) You will receive a Nihongo ID by email. Please complete the preparatory assignment on the website below before the start of classes.

URL: https://www.ihe.tohoku.ac.jp/SJLE/kana/

- (2) Later, you will receive a Level 1 (beginner) certificate by email.
- (3) After entering TU, please perform Step 2.

C-2 (not yet enrolled at TU, studied Japanese before, participating in the above programs, will take the PT):

- (1) You will receive a Nihongo ID and Excel file by email. You will also be provided a link to information on the placement test.
- (2) Take the online placement test.
- (3) Enter your test results on the Excel file and send it to the provided email address.
- (4) You will be sent a certificate showing your Japanese level.
- (5) After entering TU, please perform Step 2.

D-1 (not yet enrolled at TU, beginner, general, will not take the PT):

(1) After entering TU, log in to the academic affairs system from the on-campus network to apply for a Nihongo ID.

URL: https://jlpk.bureau.tohoku.ac.jp/entry/

*Please be sure to choose "beginner" at the question 12 on the system.

(2) You will receive a Nihongo ID by email. Please complete the preparatory assignment on the website below before the start of classes.

URL: https://www.ihe.tohoku.ac.jp/SJLE/kana/

- (3) Later, you will receive a Level 1 (beginner) certificate by email.
- (4) Please perform Step 2.

D-2 (not yet enrolled at TU, studied Japanese before, general, will take the PT):

(1) After entering TU, log in to the academic affairs system from the on-campus network to apply for a Nihongo ID.

URL: https://jlpk.bureau.tohoku.ac.jp/entry/

- (2) You will receive a Nihongo ID and Excel file by email. You will also be provided a link to information on the placement test.
- (3) Take the online placement test.
- (4) Enter your test results in the Excel file and send it to the provided email address.
- (5) You will be sent a certificate showing your Japanese level.
- (6) Please perform Step 2.

E (not affiliated with TU, will take the PT):

(1) Send an email to the below address, informing us of your desire to take classes in the Japanese Language Program.

Address: jlpk@g-mail.tohoku-university.jp

*If you are unable to create a Tohoku University ID (Tohoku University email address), you will not be able to take online classes.

- (2) You will receive a survey by email.
- (3) Enter your answers on the survey form and return it by email.
- (4) You will receive a Nihongo ID and Excel file by email. You will also be provided a link to information on the placement test.
- (5) Take the online placement test.
- (6) Enter your test results on the Excel file and send it to the provided email address.
- (7) If you are rated Level 2 (basic) or higher, you will be issued a Nihongo ID and certificate by email.
- (8) Please perform Step 2.

Attending Classes

April 8 (Mon.) – (Courses in the latter half of the term: June 4 (Tue.) –)

(1) Please look at the timetable and syllabus for your level and choose the classes you will take.

URL: https://www.jlpk.ihe.tohoku.ac.jp/syllabi/

Please check the class code on the HP and register for Google Classroom.

URL: https://www.jlpk.ihe.tohoku.ac.jp/files/JLPK/classroomcode.pdf

(2) Please join classes suitable for your level. Please show your certificate and ask for the instructor's permission.

Step 2: Class Registration

April 18 (Thu.) - May 7 (Tue.)

(Courses in the latter half of the term: May 27 (Mon.) – June 7 (Fri.))

Log in to the academic affairs system and register your classes using the class registration screen.

Academic affairs system: https://jlpk.bureau.tohoku.ac.jp/student/login.php

- You will only be able to register only classes for which you have received permission from the instructors.
- IPLA students will be informed about registration in a separate email. Do NOT register with the above system.

*Courses in the latter half of the term

| | JLP course code | | | |
|------------------------------|--------------------------|--|--|--|
| Level 1 (Beginner) | M100 | | | |
| Level 2 (Basic) | C250b/c, K250b/c | | | |
| Level 3 (Pre-intermediate) | A350, C350-R/W, C350-L/S | | | |
| Level 5 (Upper-Intermediate) | HS500(Intensive class) | | | |

2. Notes on Attending Class

- 1. Be sure to register for classes. If you do not, you will not be able to take classes offered by this program.
- You cannot register for classes after the deadline (May 7(Tue.)).
 - The deadline to register for classes taught in the latter half of the term is June 7(Fri.).
- 3. Students enrolled at universities in and around Sendai are eligible to take classes. Relatives etc. of international students are not eligible to attend classes.
 - Those enrolled in universities other than Tohoku University are eligible to take classes if they are Level 2 or higher.
- 4. Read the syllabus before registering for classes to learn about class goals, content, and how performance is evaluated.

Syllabus: https://www.jlpk.ihe.tohoku.ac.jp/syllabi/ (after March 22)

^{*}Class sizes are limited. Students will be accepted on a first-come basis.

^{*}Some classes preferentially accept students from certain programs.

^{*}If you decide not to take a class, please contact your instructor immediately and withdraw from Google Classroom.

- 5. Please purchase your textbooks at the bookstore in the Kawauchi Campus Welfare Facilities (see B01 in the Kawauchi Campus Map). Using copied textbooks (paper photocopies, or digital copies downloaded from the Internet) in class is forbidden. Students using such copies will not be permitted to attend class. Making illegal copies of copyrighted materials is forbidden under Japanese law.
- 6. Class sizes are limited. Students will be accepted on a first-come basis, so you may not be able to take all your first-choice classes.

| Intensive Learning Classes up to Pre-intermediate (excluding H150), NS060 | Limit: 10 |
|--|-----------|
| C100, C110ab, C120, M100, R150ab, H150ab, LJ100, C200, C210, C220, R250, K250a, XR300, CC420, FT400, LC420, SC420, CP520, DU500, PC520, JC520, JL500, JM500, FM520, PW500, HS500, GC680, IC600, MH600, AD000 | Limit: 15 |
| K100ab, C320, C420, BJ480 | Limit: 20 |
| Other | Limit: 25 |

- 7. If you must be absent from class, inform the instructor directly or via a classmate. If you do not attend at least two-thirds of the total number of classes, you will receive a "D" (fail).
- 8. Failure to follow the above rules may result in losing eligibility to attend classes in this program.

3. Orientation video

The video below contains instructions to guide you through enrollment, from applying for a Nihongo ID to class registration. Please watch it.

https://www.jlpk.ihe.tohoku.ac.jp/video/

4. Level and Subject Codes

Japanese levels are numbered 1 through 6. Attainment goals are shown in the below table. 1.

| | Attainment Goals | | |
|-------------------------------------|---|----------|------|
| | | CEFR/JFS | JLPT |
| Level 1 (Beginner) | Students will acquire conversation, reading, and writing abilities necessary for daily life. | A1 | N5 |
| Level 2 (Basic) | Students will acquire speaking, listening, reading, and writing abilities for a variety of everyday situations. | A2.1 | N4 |
| Level 3 (Pre-intermediate) | Students will acquire basic Japanese skills needed for student life and attending university classes in Japan. | A2.2 | N3 |
| Level 4 (Intermediate) | Students will acquire skills needed to read articles and essays on familiar topics of interest and write simple reports. They will also learn to listen to lectures and express their own opinions in Japanese. | B1 | N2 |
| Level 5 (Upper- Intermediate) | Students will acquire Japanese skills needed to read academic texts, write reports, listen to lectures, and make presentations. | B2 | N1 |
| Level 6 (Advanced) | Students will acquire Japanese skills needed to understand specialized academic texts, write reports, listen to lectures related to their majors, and give seminar presentations. | C1 | |

CEFR: Common European Framework of Reference for Languages JFS: JF Standard for Japanese-Language Education

JLPT: Japanese Language Proficiency Test

Please see below for an explanation of Subject Codes. 2.

| | R 1 0 | n | | |
|----------------------|--|----------------|----------|---------------------------------|
| | | _ | | |
| | 1 | | | |
| | | | | |
| Abbreviated Class | s Subject | | | |
| C(Comprehensive | Learn grammar and vocabulary according to the | l | | |
| Japanese) | students' level, extend "listening" "talking" "reading" | Japanese Level | Prio | rity/Exclusive Program |
| , | "writing" skills, and comprehensively acquire Japanese | (Levels 1-6) | 0 | No Priority/ Non- |
| | language proficiency necessary for student life in Japan. | | | exclusive |
| B (Basic Japanese | Learn elementary conversational skills needed for | | 1 | JYPE/COLABS |
| for Business | various aspects of everyday life in Japan, and simple | | <u>2</u> | IPLA Intensive Japanese |
| Communication) | expressions used in business. | | 3 | Language Program |
| G (Grammar) | Study grammar, build fundamental Japanese skills. | | 6 | Japanese Language & |
| L (Listening | Acquire listening skills necessary for student life, such as | | | Culture Study Program |
| ` | , , | | 7 | GPEM |
| Comprehension) | listening to lectures, understanding explanations, and so | | 8 | DATEntre (Employment Support |
| | on. | | | Program) |
| S (Speaking/ | Acquire speaking skills necessary to student life, learn to | | 9 | General Education |
| Conversation) | make oral presentations. | | <u></u> | |
| R (Reading | Acquire fundamental reading comprehension skills | | | |
| Comprehension) | necessary to read specialized/academic texts. | | | |
| W (Writing/ | Acquire fundamental writing skills necessary to write | | | |
| Composition) | research plans, research papers, etc. | | | |
| A(Applicative | Acquire the ability to apply the Japanese language. | | | |
| Practice) | | | | |
| Н | Learn hiragana and katakana syllabaries. | | | |
| (Hiragana/Katakana) | | | | |
| K (Kanji/Vocabulary) | Learn kanji and its related vocabulary. | | | |

5. Grading and Progression System

1. The grading scale for this program is as follows.

| AA | Particularly excellent (90-100 points). |
|----|---|
| Α | Excellent (80-89 points). |
| В | Good (70-79 points). |
| С | Passed (60-69 points). |
| D | Failed (0-59 points). |
| Е | Withdrew from the class. |

- You will be notified of your grades at the end of each term.
- If you wish to withdraw from a class, contact the class's instructor. JYPE, COLABS, and IPLA students should contact the Student Exchange Division. If you stop attending class without withdrawing, you will receive a "D."
- Deadlines for dropping classes are as follows.

Term-long Classes: May 31

Half-term Classes (first part of the term): May 10

Half-term Classes (second part of the term): June 21

- You will also receive a "D" if you do not attend at least two-thirds of the total number of classes.
- If you require a certificate (Seiseki Shoumeisho), please ask for it at the International Education Section of the Student Exchange Division (p.20).
- In general, only JYPE, COLABS, and IPLA students receive credit for classes registered in the Japanese Language Program; other students will not receive credit. However, some departments may approve credits for these classes. For details, inquire with the relevant staff at your department.
- 2. This program's placement test waiver system is described below.

In the Japanese Language Education Program students undergo a placement test at the beginning of the term and take classes appropriate to their level. However, students taking classes for consecutive terms may take classes one level higher than their current level in the following term without retaking the placement test if they meet the conditions in the table below (note that the following conditions pertain to grades obtained within a single semester and do not apply to grades acquired over multiple semesters).

| Current Term | Conditions | Following Term | | | | |
|--------------|---|----------------|--|--|--|--|
| Level 1 | Achieve a grade of "A" or "AA" in one of the following: C100, C110, C120, or C150 | →Level 2 | | | | |
| Level 2 | Level 2 Achieve a grade of "A" or "AA" in one of the following: C200, C210, C220, or C250 | | | | | |
| Level 3 | Achieve a grade of "A" or "AA" in one of the combinations numbered ① to ⑤ below ① C300 or C320 ② (C310-R/W or C350-R/W) and (C310-L/S or C350-L/S) ③ (C310-R/W or C350-R/W) and one skill-based class ④ (C310-L/S or C350-L/S) and one skill-based class ⑤ Three skill-based classes *Skill-based classes: L300, S300, R300, W300 | →Level 4 | | | | |
| Level 4 | Achieve a grade of "A" or "AA" in one of the combinations numbered ① to ⑤ below ① C400 or C420 ② C410-R/W and C410-L/S ③ C410-R/W and one skill-based class ④ C410-L/S and one skill-based class ⑤ Three skill-based classes* *Skill-based classes: R400, S400, L400, W400 | →Level 5 | | | | |
| Level 5 | Achieve a grade of "A" or "AA" in ① or ② below ① C500 and one skill-based class ② Three skill-based classes* *Skill-based classes: R500, S590, L500, W500 | →Level 6 | | | | |

^{*}Two "B" grades will be counted as one "A" grade

Continuing JYPE, COLABS, and IPLA students

- -Continuing students who are Level 1 to 3 ONLY may proceed to the next higher "Tentative" level with "B" or "C" grades for the conditions shown in the table above.
- -Students of all levels who obtained grades of "C" or higher in the previous term CANNOT register/take the same classes again in the following term.

Students in Intensive Learning Classes

If you obtain a grade of "A" or better in C150 or C250, you may take classes that are one difficulty level higher than your current level in the second half of the term. If you obtain a grade of "B" or "C" in C150 or C250, you may take the next higher "Tentative" difficulty level but only if you will continue taking the class in the second half of the term.

6. Eligibility for Classes

Classes that can be taken at each level are as follows.

- if your level is marked "Tentative," you may register for classes both at your tentative level, and one level below. (E.g. if you are "Level 4 (Tentative)," you may register for both Level 4 and Level 3 classes at the same time.)
- ** Those JYPE, COLABS, or IPLA student who are judged to be "Tentative" 2, 3, or 4 level have to decide whether to enroll in classes EITHER in your tentative level OR one level below. You cannot register for classes both at your tentative level and one level below at the same time (for example, if you are "Level 4 (tentative)," you must choose whether to register for Level 3 classes or Level 4 classes). Those JYPE, COLABS, or IPLA student who are judged to be "Tentative" 5 or 6 level may enroll in classes in your tentative level and those one level below simultaneously (for example, if you are "Level 6 (tentative), you may enroll in Level 5 classes and Level 6 classes simultaneously).

| | Levels | | Comprehensive | Listening | Speaking | Reading | Writing | Application/ Practical | Kana | Miscellaneous |
|---|----------------|---------------|--|-----------|----------|---------|---------|---------------------------|--------|--|
| 1 | 2 Tentative | | C100, C110ab, C120, C150ab, M100 | | | R150ab | | A150ab* | H150ab | AD000, LJ100 |
| 2 | Z (Tent | ative) | C200, C210, C220,C250a, C250bc | | | R250 | | A250a, A250bc* | | AD000, LJ100, XR300 |
| 3 | entative) | 3 (Tentative) | C320, C310-L/S, C310-R/W, C350-L/S, C350-R/W | L300 | S300 | R300 | W300 | A350 | | AD000, LJ100, XR300 |
| 4 | 4 (Tenta | ive) | C420, C410-L/S, C410-R/W | L400 | S400 | R400 | W400 | | | AD000, XR300, BJ480, CC420, FT400, LC420, SC420, DU500, PC520, FM520, NS060* |
| 5 | entative) | 5 (Tentative) | C500 | L500 | S590 | R500 | W500 | | | AD000, BJ480, CC420, FT400, LC420, SC420, CP520, DU500, PC520, JC520, JL500, JM500, FM520, PW500, CL500, HS500, MH600, NS060* |
| 6 | 6 (Te | | | L690 | S690 | R690 | W690 | | | AD000, CP520, DU500, PC520, JC520, JL500, JM500, FM520, PW500, CL500, HS500, GC680, IC600, MH600, NS060* |

- 1. Classes marked with an asterisk (*) are exclusively for that program's students. Students from other programs cannot take those classes.
- 2. You cannot take 2 or more classes whose codes begin with the same letter (e.g. C210 and C220, R400 and R500 etc.). Also, you cannot simultaneously take C classes with C-L/S or C-R/W classes (However, we recommend taking C-L/S and C-R/W simultaneously. you can simultaneously take C-L/S with S or L classes, and C-R/W with R or W classes).

| Kanji Level | Kanji |
|----------------|----------------|
| K1 | K100ab, K150ab |
| K2 | K200, |
| ΝZ | K250a, K250bc |
| K3 | K300ab |
| K4 | K400 |
| K5 | K500 |
| K6 | K600 |

- 3. You must attend every session of class even if the class meets two or more times each week.
- 4. If a two-letter code appears in the "Other" section, the class is a seminar. These are International Colearning Seminars, except for classes marked BJ, CL, HS, and NS International and Japanese students take International Co-learning Seminars together. They participate in discussions and cooperative projects to deepen their intercultural understanding. Special auditing students, non-degree students, undergraduate students, and graduate students can receive credit for International Co-learning Seminars if they register them as General Education subjects. For further details, inquire with your department's Academic Affairs Section. (p.16)
- 5. For kanji classes, please select just one class at your designated level, or one level below or above that level. However, if the instructor does not give permission, you cannot take the class.

7. Subjects and Timetable by Level

Level 1 (Beginning)

| Course Title | JLP course code | Class | Schedule | Notes |
|--|-----------------|--------|---------------------|---|
| | C100 | | Wed 5-6 · Fri 5-6 | Online class |
| | C110 | а | Mon 1-2 · Wed 1-2 | a and b will provide come contents |
| Beginning Comprehensive Japanese | C110 | b | Mon 1-2 · Wed 1-2 | a and b will provide same contents. |
| Beginning Complehensive Japanese | C120 | | Wed 1-2 · Fri 1-2 | |
| | 0150 | а | Mon 1-2 · Tue 1-2 · | Express (first half term) |
| | C150 | b | Thu 1-2 · Fri 1-2 | a and b will provide same contents. |
| Minimal Japanese M100 | | | Tue 4-5 · Thu 4-5 | |
| Beginning Japanese Reading Comprehension | R150 | a b | Fri 3 Fri 3 | a and b will provide same contents. |
| Beginning Japanese Applicative | 'e | | Tue 3 | Only IJLC students* |
| Practice | A150 | b | Tue 3 | Express (first half term) a and b will provide same contents. |
| Hiragana/Katakana | H150 | | Apr. 8, 9 & 11 | a and b will provide same contents. |
| - magana/rtatanana | 11100 | b | (8:50-14:30) | a and 2 viii provide came contente. |
| | K100 | a b | Mon 3 Wed 3 | a and b will provide same contents. |
| Beginning Japanese | | а | Mon 3 · Thu 3 | - (5 11 151 |
| Kanji/Vocabulary | K150 | | | Express (first half term) a and b will provide same contents. |
| | | b | Mon 3 · Thu 3 | a and b will provide same contents. |

^{*}IJLC Students →Intensive Japanese Language Course Students

| Co-learning Seminar Course Title | JLP course code | Schedule | General Education Course Code / Notes |
|---|-----------------|----------|---|
| Beginner Aikido learning with Japanese students | AD000 | Thu 3 | CB43307 / In-person class **More details on Google Classroom |
| Learning Japanese Culture through Comedy | LJ100 | Wed 5 | CB35102 |

^{*} Google Classroom codes: https://www.jlpk.ihe.tohoku.ac.jp/files/JLPK/classroomcode.pdf

| Timetable① Course code Class Instructor (Classroom) | | | | | | | |
|---|---|-------------|--|-----------------------|---------------------------------|----------------|--|
| | 1 | 2 | 3 | 4 | 5 | 6 | |
| | 8:50- | 10:30- | 13:00- | 14:40- | 16:20- | 18:00- | |
| | 10:20 | 12:00 | 14:30 | 16:10 | 17:50 | 19:30 | |
| | C110a Ms. Az | umi (C306) | K100a Ms. | | | | |
| | C110b Ms. Mil | koda(C402) | Mikoda(C402) | | | | |
| M o n | C150a Ms. Us | ui(R115) | K150a Ms. Yokosawa (R115) | | | | |
| | C150b Ms. Su | zuki(R105) | K150b Ms. Mishima (R105) | | | | |
| Т | C150a Ms. Kik | ruchi(R115) | A150a Mr. Uehara(R115) | | | | |
| u e | C150b Ms. Kashiwagi(R105) | | A150b Ms. Kashiwagi (R105) | M100 Ms. Ohori(C204) | | | |
| | C110a Ms. Seki(C306) | | | C100 Ms. Miyu | | | |
| W | C110b Ms. Azı | umi (C307) | K100b | | ` | ahashi(Online) | |
| e d | C120 Ms. Backley(C401) | | Ms. Usui (C307) | | LJ100 Ms. Suematsu (A307) | | |
| Т | C150a Ms. Azumi (R105) C150b Ms. Shukuri(R107) | | K150a Ms. Sugaya(R115) | | | | |
| h u | | | K150b Ms. Mikoda(R105) AD000 Ms. Narita(※¹) | M100 Ms. Suzuki(A303) | | | |
| | C120 Ms. Ohori(C404) | | R150a Ms. | | | | |
| F | C150a Ms. Mis | shima(R115) | Endo(R115) | C100 Ms. Uchiy | | chiyama | |
| r i | C150b Ms. Seki(R105) | | R150b Ms. Mishima (R105) | (online) | | Í | |

Timetable2: H150

3days intensive course to master Hiragana and Katakana

| | _ | | | | |
|------------|---------------------|---------|------------|---------------|--|
| | | 1 | 2 | 3 | |
| | Cl | 8:50 | 10:30 | 13:00 | |
| | Class | ~ | ~ | ~ | |
| | 0, | 10:20 | 12:00 | 14:30 | |
| |) | Ms. U | Jsui | Ms. Yokosawa | |
| Apr. 8 | а | (R11 | 15) | (R115) | |
| Mon | b | Ms. St | ızuki | Ms. Mishima | |
| IVIOII | D | (R10 | 05) | (R105) | |
| |) | Ms. Kil | kuchi | Mr. Uehara | |
| Apr. | а | (R11 | 15) | (R115) | |
| 9 Tue | | Ms. Kas | hiwagi | Ms. Kashiwagi | |
| rue | b | (R10 | - | (R105) | |
| , | | Ms. A | zumi | Ms. Sugaya | |
| Apr. 11 | а | (R10 |)5) | (R115) | |
| Thu | ·· I I Me Shukuri I | | Ms. Mikoda | | |
| ···· | ט | (R10 |)7) | (R105) | |

 [:] Co-learning Seminar(p.16)

The classrooms which are titled with "R" are located in International Exchange Building (A12 in the Kawauchi Campus Map).

Level 2(Basic)

| Course Title | JLP course code Class | | Schedule | Notes | |
|--------------------------------------|-----------------------|---|---------------------|--|--|
| | C200 | | Mon 5-6 · Thu 5-6 | Online class | |
| | C210 | | Mon 1-2 · Wed 1-2 | | |
| | C220 | | Wed 1-2 · Fri 1-2 | | |
| | | | Mon 1-2 · Tue 1-2 · | | |
| Basic Comprehensive Japanese | | а | Thu 1-2 · Fri 1-2 | Express (first half term) | |
| | 0050 | | Mon 1-2 · Tue 1-2 · | | |
| | C250 | b | Thu 1-2 · Fri 1-2 | Express (latter half term) | |
| | | С | Mon 1-2 · Tue 1-2 · | b and c will provide same contents. | |
| | | | Thu 1-2 · Fri 1-2 | | |
| Basic Japanese Reading Comprehension | R250 | • | Mon 3 | | |
| | | а | Tue 4 | Express (first half term) | |
| Basic Japanese Applicative Practice | A250 | b | Tue 3 | Only IJLC students* | |
| | | С | Tue 3 | Express (latter half term) b and c will provide same contents. | |
| | K200 | | Mon 3 | | |
| Basis Japanese Kanii A/asabulan | | а | Thu 3 | | |
| Basic Japanese Kanji/Vocabulary | K250 | b | Mon 3 · Thu 3 | Express (latter half term) | |
| | | С | Mon 3 · Thu 3 | b and c will provide same contents. | |

^{*}IJLC Students →Intensive Japanese Language Course Students

| Co-learning Seminar Course Title | JLP course code | Schedule | General Education Course Code / Notes |
|---|-----------------|----------|--|
| Beginner Aikido learning with Japanese students | AD000 | Thu 3 | CB43307/ In-person class X¹More details on Google Classroom |

^{*}Other Intercultural Co-Learning classes are available in addition to those shown above. (p.16)

Timetable Course code Class Instructor (Classroom)

| | 1 | 2 | 3 | 4 | 5 | 6 | | |
|-------|-------------------------|--------------|------------------------------|-----------------------|-------------------|-------------|-----------------------|--|
| | 8 : 50-10 : 20 | 10:30-12:00 | 13:00-14:30 | 14:40-16:10 | 16:20-17:50 | 18:00-19:30 | | |
| | C210 Mr. Choi(C401) | | K200 Mr. Choi(C401) | | | | | |
| | C250a Ms. Sawabe(C305) | | C250a Ms. Sawabe(C305) K250b | | | | | |
| Mon. | | | Ms. Yokosawa(R115) K250c | | C200 Ms. Yan(onl | ine) | | |
| | C250b Ms. Usu | i(R115) | Ms. Mishima(R105) | | , | | | |
| | C250c Ms. Suzi | uki(R105) | R250 Ms. Usui(C403) | | | | | |
| | C250a Ms. Oho | ri(C403) | A250b | | | | | |
| Tue. | C250b Ms. Kiku | ıchi(R115) | Mr. Uehara(R115) | A250a Mr. Mori(C401) | | | | |
| Tue. | C250c Ms. Kasl | hiwagi(R105) | A250c | A230a WII. WOII(C401) | | | | |
| | | | Ms. Kashiwagi(R105) | | | | | |
| Wed. | C210 Ms. Suzuki(C402) | | C210 Ms. Suzuki(C402) | | | XR300 | LJ100 Ms. Suematsu | |
| Wod. | C220 Ms. Kashi | iwagi(C404) | | Ms. Hayashi(A402) | (A307) | | | |
| | | | K250a Mr. Choi(C405) | | | | | |
| | C250a Ms. Kasl | hiwagi(C406) | K250b | | | | | |
| Thu. | | | Ms. Sugaya(R115) | | C200 Mr. Choi(on | line) | | |
| Tild. | C250b Ms. Azui | mi (R105) | K250c | | OZOO WII. OHOI(OH | m10) | | |
| | OZOOD WS. AZUM (10100) | | Ms. Mikoda(R105) | | | | | |
| | C250c Ms. Shukuri(R107) | | AD000 Ms. Narita (¾¹) | | | | | |
| | C220 Ms. Backl | 7 (| | | | | | |
| Fri. | C250a Mr. Mori(C403) | | | | | | | |
| ' ''. | C250b Ms. Mish | | | | | | | |
| | C250c Ms. Seki | (R105) | | | | | | |

[:] Co-learning Seminar(p.16)

^{*} Google Classroom codes: https://www.jlpk.ihe.tohoku.ac.jp/files/JLPK/classroomcode.pdf

^{*} The classrooms which are titled with "R" are located in International Exchange Building (A12 in the Kawauchi Campus Map).

Level 3 (Pre-Intermediate)

| Course Title | JLP course code Class | | Schedule | Notes |
|---|-----------------------|----|-------------------|----------------------------|
| Pre-Intermediate Comprehensive Japanese | C320 | | Wed 1-2 · Fri 1-2 | |
| Pre-Intermediate Comprehensive | C310-R/ | W | Wed 1-2 | |
| Japanese (Reading/Writing) | C350-R/ | W | Tue 1-2 · Fri 1-2 | Express (latter half term) |
| Pre-Intermediate Comprehensive | C310-L/ | 'S | Mon 1-2 | |
| Japanese (Listening/Speaking) | C350-L/S | | Mon 1-2 · Thu 1-2 | Express (latter half term) |
| Pre-Intermediate Japanese Listening Comprehension | L300 | | Fri 5 | Online class |
| Pre-Intermediate Japanese Speaking/Conversation | S300 | | Thu 4 | |
| Pre-Intermediate Japanese Reading Comprehension | R300 | | Tue 2 | |
| Pre-Intermediate Japanese Writing/Composition | W300 | | Tue 3 | |
| Pre-Intermediate Japanese Applicative Practice | A350 | | Tue 4 | Express (latter half term) |
| Pre-Intermediate Japanese | K300 | а | Tue 3 | a and b will provide same |
| Kanji/Vocabulary | 11000 | b | Fri 3 | contents. |

| Co-learning Seminar Course Title | JLP course code | Schedule | General Education Course Code / Notes |
|---|-----------------|----------|--|
| Beginner Aikido learning with Japanese students | AD000 | Thu 3 | CB43307/ In-person class **More details on Google Classroom |
| Connecting the World via XR and the Metaverse | XR300 | Wed 4 | CB34105 |

^{*}Other Intercultural Co-Learning classes are available in addition to those shown above. (p.16)

Timetable Course code Class Instructor (Classroom)

| | Timetable education (diagram) | | | | | |
|---------|-------------------------------|------------------------------|----------------------------|---------------------------|-----------------------|-----------------|
| | 1 | 2 | 3 | 4 | 5 | 6 |
| | 8 : 50-10 : 20 | 10 : 30-12 : 00 | 13 : 00-14 : 30 | 14 : 40-16 : 10 | 16 : 20-17 : 50 | 18 : 00-19 : 30 |
| Mon. | C310-L/S Ms. Yo | kosawa(C403) | | | | |
| IVIOIT. | C350-L/S Ms. Sa | wabe(C305) | | | | |
| | C350-R/W Ms. C | hori(C403) | K300a Ms. Kikuchi(C401) | | | |
| Tue. | | R300 Mr. Uehara (C404) | W300 Ms.Sawabe(C404) | A350 Mr.Mori(C401) | | |
| Wed. | C310-R/W Ms. M | lishima(C406) | | XR300 | LJ100 Ms. Suematsu | |
| vved. | C320 Ms. Usui(C405) | | | Ms. Hayashi(A402) | (A307) | |
| Thu. | C350-L/S Ms. Ka | shiwagi(C406) | AD000 Ms. Narita | S300 Ms. Shukuri(C306) | | |
| | C320 Ms. Azumi | (C406) | K300b | | L300 | |
| Fri. | C350-R/W Mr. M | ori(C403) | Ms. Sugaya(C103) | | Ms. Azumi(online) | |

[:] Co-learning Seminar(p.16)

^{*} Google Classroom codes: https://www.jlpk.ihe.tohoku.ac.jp/files/JLPK/classroomcode.pdf

Level 4 (Intermediate)

| Course Title | JLP course code | Schedule | Notes |
|--|-----------------|-------------------|---|
| Intermediate Comprehensive Japanese | C420 | Wed 1-2 · Fri 1-2 | |
| Intermediate Comprehensive Japanese (Reading/Writing) | C410-R/W | Wed 1-2 | |
| Intermediate Comprehensive Japanese (Listening/Speaking) | C410-L/S | Mon 1-2 | |
| Intermediate Japanese Listening Comprehension | L400 | Fri 5 | Online class |
| Intermediate Japanese Speaking/Conversation | S400 | Tue 3 | |
| Intermediate Japanese Reading Comprehension | R400 | Mon 4 | |
| Intermediate Japanese Writing/Composition | W400 | Tue 1 | |
| Intermediate Japanese Kanji/Vocabulary | K400 | Tue 3 | |
| Intermediate Business Japanese | BJ480 | Thu 5 | first half term only |
| Japanese Language and Culture Seminar | NS060 | Wed 2 | Only Japanese Language & Culture Study Program students |

| Intermediate Co-learning Seminar Course Title | JLP course code | Schedule | General Education Course Code / Notes |
|---|-----------------|----------|--|
| Beginner Aikido learning with Japanese students | AD000 | Thu 3 | CB43307/ In-person class X¹More details on Google Classroom |
| Improving Japanese communication skills through project-based learning on issues in the world and Japan | CC420 | Wed 2 | CB32120 |
| Funny Talks and Language | FT400 | Mon 2 | CB12106 |
| Unique Aspects of Japanese Language and Culture | LC420 | Thu 3 | CB43111 |
| Seeing Home Country and Area from Japan | SC420 | Fri 4 | CB54104 |

^{*}Other Intercultural Co-Learning classes are available in addition to those shown above. (p.16)

Timetable Course code Class Instructor (Classroom)

| | 1 8 : 50-10 : 20 | 2 10 : 30-12 : 00 | 3 13 : 00-14 : 30 | 4 14 : 40-16 : 10 | 5 16 : 20-17 : 50 | 6 18 : 00-19 : 30 |
|------|-----------------------------------|--|--|----------------------------|---------------------------------|----------------------|
| | C410-L/S Mr. Mori(| C404) | | R400 | | |
| Mon. | | FT400 Ms. Shukuri(C302) | | Ms. Usui(C403) | | |
| Tue. | W400 Ms. Akiko Takahashi(C404) | PC520 Ms. Watanabe (M203) | K400 Ms. Mikoda(C402) S400 Mr. Nakamura (A405) | | FM520 Ms. Watanabe (C203) | |
| | C410-R/W Ms. Oho | ori(C408) | | | | |
| | C420 Ms. Sawabe(| C407) | | | | |
| Wed. | | CC420 Ms. Suematsu (M204) NS060 Ms. Sugaya(C403) | | XR300 Ms. Hayashi(A402) | DU500 Ms. Kojima(A202) | |
| Thu. | | | LC420 Ms. Backley(A303) AD000 Ms. Narita (¾¹) | | BJ480 Ms. Suzuki(A303) | |
| Fri. | C420 Mr. Choi(C40 | 7) | | SC420 Ms. Mishima(A106) | L400 Ms.Shukuri(online) | |

: Co-learning Seminar(p.16)

 $^{{\}tt * Google \ Classroom \ codes: } \underline{{\tt https://www.jlpk.ihe.tohoku.ac.jp/files/JLPK/classroomcode.pdf}}$

Level 5 (Upper-Intermediate)

| Course Title | JLP course code | Schedule | Notes |
|---|-----------------|--|---|
| Upper-Intermediate Comprehensive Japanese | C500 | Fri 1-2 | |
| Upper-Intermediate Japanese Listening Comprehension | L500 | Fri 5 | Online class |
| Upper-Intermediate Japanese Reading Comprehension | R500 | Mon 4 | |
| Upper-Intermediate Japanese Speaking/Conversation | S590 | Thu 1 | General Education: Japanese C |
| Opper-intermediate Japanese Speaking/Conversation | 3390 | THU I | Course Code : CB41112 |
| Upper-Intermediate Japanese Writing/Composition | W500 | Tue 4 | |
| Upper-Intermediate Japanese Kanji/Vocabulary | K500 | Thu 3 | |
| Upper-Intermediate Japanese Culture Seminar: Japanese Classical Literature | CL500 | Wed 4 | |
| Upper-Intermediate Japanese Culture Seminar: An Introduction to Early Modern Handwritten Sources | HS500 | Intensive Summer Class Aug. 5-8 | First class: 8/5, 8:50-16:10 kenichiro.aratake.c2*tohoku.ac.jp Replace * with @. Those who wish to enroll should send an email to the address above by July 3. |
| Japanese Language and Culture Seminar | NS060 | Wed 2 | Only Japanese Language & Culture Study Program students |

| Upper-Intermediate Co-learning Seminar Course Title | JLP course code | Schedule | General Education Course Code / Notes |
|--|-----------------|----------|--|
| Beginner Aikido learning with Japanese students | AD000 | Thu 3 | CB43307/ In-person class X¹More details on Google Classroom |
| Cooperative Project with Students from Different Backgrounds | CP520 | Thu 3 | CB43112 |
| Deepening one's understanding of oneself and others | DU500 | Wed 5 | CB35101 |
| Participate in local community activities in Sendai and interact with a diverse range of people! | PC520 | Tue 2 | CB22126 |
| Japanese Culture and Communication | JC520 | Tue 3 | CB23108 |
| Japanese Language in Contrast | JL500 | Wed 2 | CB32119 |
| Japanese Language and Culture in Movies | JM500 | Tue 4 | CB24110 |
| Learn about Japanese fermented food and consider the overseas expansion of Sendai Miso | FM520 | Tue 5 | CB25103 |
| Playback Theater Workshop : basic | PW500 | Mon 2 | CB34106 |

^{*}Other Intercultural Co-Learning classes are available in addition to those shown above. (p.16)

^{*} Google Classroom codes: https://www.jlpk.ihe.tohoku.ac.jp/files/JLPK/classroomcode.pdf

| Timet | able Course coo | de Class Instructor (Cla | ssroom) | p-learning Seminar(p.16) |) | |
|-------|------------------------------|---|--|---|----------------------------------|-------------|
| | 1 | 2 | 3 | 4 | 5 | 6 |
| | 8 : 50-10 : 20 | 10 : 30-12 : 00 | 13:00-14:30 | 14:40-16:10 | 16:20-17:50 | 18:00-19:30 |
| Mon. | | PW500 Ms. M. Mushiake • Mr. H. Mushiake(C301) FT400 Ms. Shukuri(C302) | | R500 Ms. Suzuki(C402) | | |
| Tue. | | PC520 Ms. Watanabe (M203) | JC520 Ms. Sato(A404) | W500 Ms. Sato(A403) JM500 Mr. Nakamura(A405) | FM520 Ms. Watanabe (C203) | |
| Wed. | | JL500 Mr. Uehara(C204) CC420 Ms. Suematsu(M204) NS060 Ms. Sugaya(C403) | | CL500 Ms. Sato(A302) | DU500 Ms. Kojima(A202) | |
| Thu. | S590 Ms. Sawabe (C401) | | K500 Ms. Hayashi(A204) CP520 Ms. Takamatsu(A204) LC420 Ms. Backley(A303) AD000 Ms. Narita (※¹) | | | |
| Fri. | C500 Ms. Mikod | a(C408) MH600 Mr. Morikawa(C204) | | SC420 Ms. Mishima (A106) | L500 Mr. Ichinose (online) | |

Level 6 (Advanced)

| Course Title | JLP course code | Schedule | Notes |
|---|-----------------|----------|---|
| Advanced Japanese Listening Comprehension | L690 | Tue 2 | General Education: Japanese E Course Code: CB22135 |
| Advanced Japanese Speaking/Conversation | S690 | Thu 2 | General Education: Japanese A Course Code: CB42120 |
| Advanced Japanese Reading Comprehension | R690 | Tue 3 | General Education: Japanese Course Code : CB23118 |
| Advanced Japanese Writing/Composition | W690 | Thu 3 | General Education: Japanese G Course Code: CB43113 |
| Advanced Japanese Kanji/Vocabulary | K600 | Tue 3 | |
| Japanese Language and Culture Seminar | NS060 | Wed 2 | Only Japanese Language & Culture Study Program students |

| Advanced Co-learning Seminar Course Title | JLP course code | Schedule | General Education Course Code / Notes |
|---|-----------------|----------|--|
| Beginner Aikido learning with Japanese students | AD000 | Wed 3 | CB43307/ In-person class **More details on Google Classroom |
| Global Communication | GC680 | Tue 4 | CB24112 |
| Intercultural Communication Studies: Basics | IC600 | Tue 1 | CB21106 |
| Intellectual History of Modern Japan | MH600 | Fri 2 | CB52103 |

^{*}Other Intercultural Co-Learning classes are available in addition to those shown above. (p.16)

Timetable Course code Class Instructor (Classroom)

| | 1 | 2 | 3 | 4 | 5 | 6 |
|------|---------------------------------|--|---|---------------------------------|---------------------------------|-----------------|
| | 8:50-10:20 | 10 : 30-12 : 00 | 13:00-14:30 | 14:40-16:10 | 16:20-17:50 | 18 : 00-19 : 30 |
| Mon. | | PW500 Ms. M. Mushiake • Mr. H. Mushiake(C301) | | | | |
| Tue. | IC600 Ms. Yamamoto (A203) | L690 Ms. Shukuri(C307) | K600 Ms. Hayashi (A306) R690 Mr. Zisk(C307) | GC680 Ms. Yamamoto (A303) | FM520 Ms. Watanabe (C203) | |
| | (A203) | PC520 Ms. Watanabe (M203) | JC520 Ms. Sato(A404) | JM500 Mr. Nakamura (A405) | (0203) | |
| Wed. | | JL500 Mr. Uehara(C204) NS060 Ms. Sugaya(C403) | | CL500 Ms. Sato(A302) | DU500 Ms. Kojima(A202) | |
| Thu. | | S690 Ms. Saito(C401) | W690 Ms. Saito(C401) CP520 Ms. Takamatsu (A204) AD000 Ms. Narita (※¹) | | | |
| Fri. | | MH600 Mr. Morikawa (C204) | | | | |

: Co-learning Seminar (p.16)

 $^{{}^{\}star} \ Google \ Classroom \ codes: \ \underline{https://www.jlpk.ihe.tohoku.ac.jp/files/JLPK/classroomcode.pdf}$

Level 0∼6 Co-Learning Seminar List

Co-learning Seminars: International and Japanese students take International Co-learning Seminars together. They participate in discussions and cooperative projects to deepen their intercultural understanding.

<u>in some cases, special auditing students, credited non-degree students, and undergraduate students can receive credit for Intercultural Collaborative Learning classes if they register them as General Education subjects.</u>

<u>Inquire with your department's Educational Affairs Section for details and complete registration within the General Education enrollment period.</u>

| Course Title | JLP course | The course | Recommended Level: Available Level: | | | | | |
|---|------------|------------|---------------------------------------|---|---|---------|---|---|
| | code | schedule | 1 | 2 | 3 | 4 | 5 | 6 |
| Beginner Aikido learning with Japanese students | AD000 | Thu 3 | 0 | 0 | 0 | 0 | 0 | 0 |
| Learning Japanese Culture through Comedy | LJ100 | Wed 5 | 0 | 0 | 0 | | | |
| Connecting the World via XR and the Metaverse | XR300 | Wed 4 | | 0 | 0 | 0 | | |
| Improving Japanese communication skills through project-based learning on issues in the world and Japan | CC420 | Wed 2 | | | | 0 | 0 | |
| Funny Talks and Language | FT400 | Mon 2 | | | | 0 | 0 | |
| Unique Aspects of Japanese Language and Culture | LC420 | Thu 3 | | | | 0 | 0 | |
| Seeing Home Country and Area from Japan | SC420 | Fri 3 | | | | 0 | 0 | |
| Cooperative Project with Students from Different Backgrounds | CP520 | Thu 3 | | | | | 0 | 0 |
| Deepening one's understanding of oneself and others | DU500 | Wed 5 | | | | \circ | 0 | 0 |
| Participate in local community activities in Sendai and interact with a diverse range of people! | PC520 | Tue 2 | | | | 0 | 0 | 0 |
| Japanese Culture and Communication | JC520 | Tue 3 | | | | | 0 | 0 |
| Japanese Language in Contrast | JL500 | Wed 2 | | | | | 0 | 0 |
| Japanese Language and Culture in Movies | JM500 | Tue 4 | | | | | 0 | 0 |
| Learn about Japanese fermented food and consider the overseas expansion of Sendai Miso | FM520 | Tue 5 | | | | 0 | 0 | 0 |
| Playback Theater Workshop : basic | PW500 | Mon 2 | | | | | 0 | 0 |
| Global Communication | GC680 | Tue 4 | | | | | | 0 |
| Intercultural Communication Studies: Basics | IC600 | Tue 1 | | | | | | 0 |
| Intellectual History of Modern Japan | MH600 | Fri 2 | | | | | 0 | 0 |

8. Class Schedule by level Level 1

| Level i | April | May | June | July August |
|---------|--------------|----------|------|-------------|
| C100 | 4/10 | <u> </u> | | 7/17 |
| C110a/b | 4/15 | | | 7/29 |
| C120 | 4/10 | | | 7/17 |
| C150a/b | 4/12 | | 6/6 | |
| M 100 | | | 6/11 | 7/25 |
| R150a/b | 4/12 | 8 | | 7/19 |
| A150a/b | 4/16 | | 6/4 | |
| H150a/b | 4/8 • 9 • 11 | | | |
| K100a | 4/8 | | | 7/22 |
| K100b | 4/17 | } | | 7/17 |
| K150a/b | 4/15 | | 6/10 | |
| AD000 | 4/11 | | | 7/25 |
| LJ100 | 4/10 | | | 7/17 |

Level 2

| Level 2 | April | May | June | July Au | gust |
|---------|-------|--------|------|---------|------|
| C200 | 4/8 | 1.130, | | 7/22 | |
| C210 | 4/10 | | | 7/22 | |
| C220 | 4/10 | | | 7/17 | |
| C250a | 4/11 | | 5/31 | | |
| C250b/c | | | 6/10 | 7/26 | |
| R250 | 4/15 | | | 7/29 | |
| A250a | 4/16 | | 5/28 | | |
| A250b/c | | | 6/11 | 7/16 | |
| K200 | 4/15 | | | 7/29 | |
| K250a | 4/11 | | | 7/18 | |
| K250b/c | | | 6/13 | | 8/1 |
| AD000 | 4/11 | | | 7/25 | |

Level 3

| LCVCIO | April | May | June | July August |
|----------|-------|-----|-------|-------------|
| C320 | 4/10 | | } | 7/19 |
| C310-R/W | 4/10 | | | 7/10 |
| C350-R/W | | | 6/7 — | 7/23 |
| C310-L/S | 4/15 | | } | 7/29 |
| C350-L/S | | | 6/6 | 7/25 |
| L300 | 4/12 | | | 7/26 |
| S300 | 4/11 | | | 7/18 |
| R300 | 4/9 | | | 7/9 |
| W300 | 4/9 | | | 7/9 |
| A350 | | | 6/4 | 7/16 |
| K300a | 4/9 | | | 7/9 |
| K300b | 4/12 | | 3 | 7/19 |
| AD000 | 4/11 | | } | 7/25 |
| XR300 | 4/10 | | 1 | 7/17 |

Level 4

| LCVCI 4 | April | May | June | July | August |
|----------|-------|---------------------------------------|------|------------------|--------|
| C420 | 4/10 | | | 7/19 | · |
| C410-R/W | 4/10 | | | 7/17 | |
| C410-L/S | 4/15 | <u> </u> | | <u> </u> | 8/5 |
| L400 | 4/12 | 1 | | 7/19 | |
| S400 | 4/9 | | | 7/16 | |
| R400 | 4/15 | | | 7/29 | |
| W400 | 4/9 | (| | | |
| K400 | 4/9 — | <u> </u> | | | |
| BJ480 | 4/11 | (| 6/6 | | |
| CC420 | 4/10 | | | 7/17 | |
| FT400 | 4/8 | | | 7/29 | |
| LC420 | 4/11 | \ \ \ \ \ \ \ \ \ \ \ \ \ \ \ \ \ \ \ | | 7/25 | |
| SC420 | 4/12 | (| | 7/26 | |
| AD000 | 4/11 | | | 7/25 | |
| NS060 | 4/10 | | | 7/24 | |

Level 5

| | April | May | June | July | August |
|--------|--------|----------|-----------------------|-------------------------|--------|
| C500 | 4/12 — | <u>}</u> | | 7/19 | |
| L500 | 4/12 | } | | 7/19 | |
| R500 | 4/8 | | | 7/22 | |
| S590 | 4/11 | } | | | 8/1 |
| W500 | 4/9 | <u> </u> | | 7/9 | |
| K500 | 4/11 | | | 7/18 | |
| CL500 | 4/10 | | | 7/10 | |
| HS500 | | | Intensive Course : Au | g. 5th, 6th, 7th, and 8 | 3th |
| CP520 | 4/11 — | | | 7/25 | |
| DU500 | 4/10 | | | 7/24 | |
| PC520 | 4/9 | | | 7/16 | |
| JC520 | 4/9 | | | 7/16 | |
| JL500 | 4/10 | | | 7/17 | |
| JM 500 | 4/9 | | | 7/23 | |
| FM 520 | 4/9 | 1 | | 7/16 | |
| PW500 | 4/8 | | | 7/22 | |
| AD000 | 4/11 | 1 | | 7/25 | |
| NS060 | 4/10 | | | 7/24 | |

Level 6

| | April | May | June | July | August |
|-------|-------|-----|------|------|--------|
| L690 | 4/9 | | | 7/23 | |
| S690 | 4/11 | | | | 8/1 |
| R690 | 4/9 — | | | 7/23 | |
| W690 | 4/11 | | | | 8/1 |
| K600 | 4/9 | | | 7/9 | |
| GC680 | 4/9 | | | 7/16 | |
| IC600 | 4/9 | | | 7/16 | |
| MH600 | 4/12 | | | 7/26 | |
| AD000 | 4/11 | | | 7/25 | |
| NS060 | 4/10 | | | 7/24 | |

9. Contact Information

Frequently Asked Questions are summarized below. Please check them before making inquiries. https://www.ilpk.ihe.tohoku.ac.jp/inquiry/

Inquiries about Japanese Classes

If you don't know which classes to register, or have problems with your classes, please ask your program coordinator. Please send an inquiry by email first. If you need to meet in person, please make an appointment by email.

| Program Name | Coordinator (upper row : main coordinator in charge) | Department/Email Address |
|--------------------------------|---|--|
| Japanese Language | Associate Professor Wataru NAKAMURA | Kawauchi Kita Campus, Kawakita Joint Building 523 Email: wataru.nakamura.a8 * tohoku.ac.jp |
| Program in general | Professor Natsue SUGAYA | Kawauchi Kita Campus, Kawakita Joint Building 522 Email: natsue.sugaya.e1 * tohoku.ac.jp |
| JYPE | Professor Natsue SUGAYA | Kawauchi Kita Campus, Kawakita Joint Building 522 Email: natsue.sugaya.e1 * tohoku.ac.jp |
| COLABS | Associate Professor Masako HAYASHI | Kawauchi Kita Campus, Kawakita Joint Building 519 Email: masako.hayashi.c5 * tohoku.ac.jp |
| IPLA | Associate Professor Yukiko SHUKURI | Kawauchi Kita Campus, Kawakita Joint Building 518 Email: yukiko.shukuri.a5 * tohoku.ac.jp |
| IPLA | Associate Professor Yuko SAWABE | Kawauchi Kita Campus, Kawakita Joint Building 521 Email: yuko.sawabe.b8 * tohoku.ac.jp |
| Intensive Japanese | Professor Satoshi UEHARA | Kawauchi Kita Campus, Kawakita Joint Building 520 Email: uehara * he.tohoku.ac.jp |
| Language Program | Associate Professor Yukiko SHUKURI | Kawauchi Kita Campus, Kawakita Joint Building 518 Email: yukiko.shukuri.a5 * tohoku.ac.jp |
| Japanese Studies Program | Professor Natsue SUGAYA | Kawauchi Kita Campus, Kawakita Joint Building 522 Email: natsue.sugaya.e1 * tohoku.ac.jp |

^{*} The location of the Kawakita Joint Building is shown on A07 in the Kawauchi Campus Map.

Inquiries about Official Procedures

Student Exchange Division, International Education Section

Kawauchi Kita Campus Education and Student Support Center, 2F

(See A01 in the Kawauchi Campus Map)

Email: sed2*grp.tohoku.ac.jp

(Nihongo ID application, class registration, placement test, etc.)

Japanese Language Program at Kawauchi

Kawauchi Kita Campus International Exchange Building 1F R113 (see A12 in the Kawauchi Campus Map) Email: adm-jlpk*g-mail.tohoku-university.jp

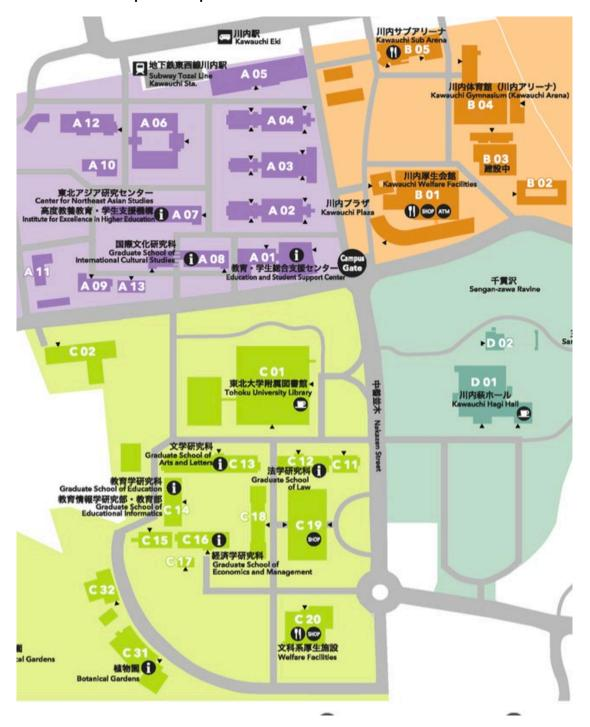
Note: 1. Replace * with @ in email addresses

- 2. We cannot respond to inquiries on weekends or holidays.
- 3. We do not issue hours certificates.

[※] Replace * with @ in email addresses.

If you need to contact class instructors, please do so through Google Classroom.

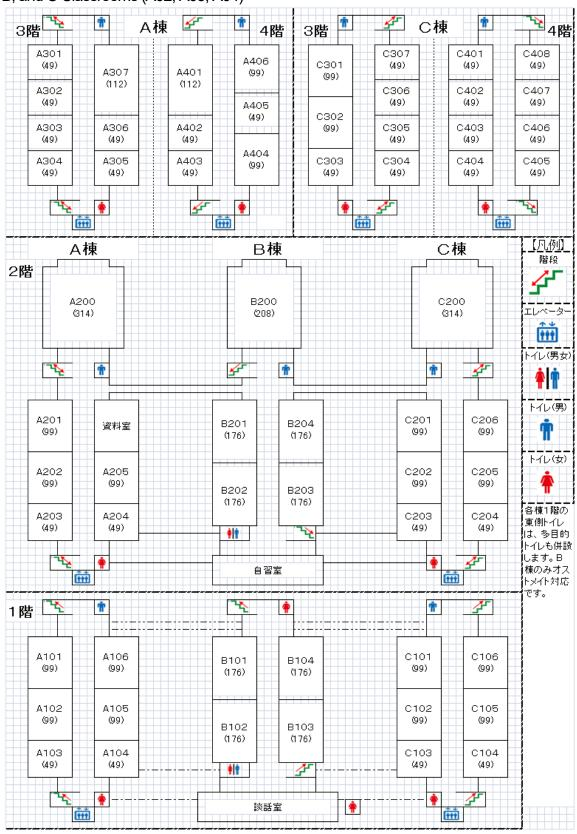
10. Kawauchi Campus Map



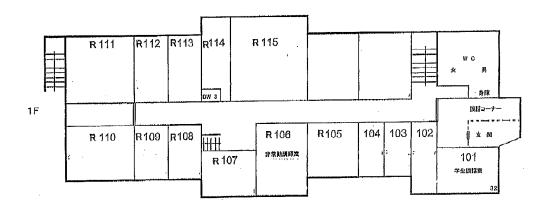


11. Classroom Locations

A, B, and C Classrooms (A02, A03, A04)



International Exchange Building (A12)



Multimedia Education and Research Complex (A05

