ATTN: Japanese Language Program at Kawauchi Students

-A Tohoku-dai ID is necessary to take Japanese Language Program classes. If you have not received your ID, please contact your department.

-Please carefully read the Guide on the pages below before applying for a Nihongo ID.

-You must log in to the campus network to apply for a Nihongo ID. You can apply for the Nihongo ID from overseas.

Campus wi-fi https://www.dc.tohoku.ac.jp/guide/wifi/wifi-e.html

VPN service https://www.tains.tohoku.ac.jp/contents/remote/vpnstudent.html

-Access the following URL from the campus network to log in to the academic affairs system and apply for a Nihongo ID.

https://jlpk.bureau.tohoku.ac.jp/entry/

- Both online and in-person classes for the Japanese Language Program at Kawauchi use Google Classroom. When attending in-person classes, please comply with Tohoku University's Emergency Action Plan (BCP).

-Check the Google Classroom codes of the classes you want to take on the Japanese Language Program website and join the Classroom. <u>http://www.he.tohoku.ac.jp/SJLE/JLPK/classroomcode.pdf</u>



-We will answer your inquiries by email.

If you inquire after 18:00 (JST) or on a holiday, we will respond on the next business day. Depending on the content of the inquiry, it may take us a while to answer. Thank you for your patience. (We cannot answer inquiries about the Tohoku-dai ID or campus network.)

-Please read the Enrollment Guide, which will be updated as needed, on the Japanese Language Program website.

Japanese Language Program website http://www.ihe.tohoku.ac.jp/SJLE/

Tohoku University Online Class Guide https://sites.google.com/view/teleclass-tohoku/forstudents

Institute for Excellence in Higher Education Tohoku University

A Guide to the Tohoku University Japanese Language Program at Kawauchi (Updated March 22, 2023)

First Term, AY 2023 Tohoku University Institute for Excellence in Higher Education

The Institute for Excellence in Higher Education offers the Japanese Language Program for International Students to improve the Japanese language proficiency of foreign students and researchers at Tohoku University, and other universities in Sendai. We hope that it will facilitate your everyday activities and research. There are a variety of classes, from beginner to advanced levels, so you can study at the Japanese level appropriate for you.

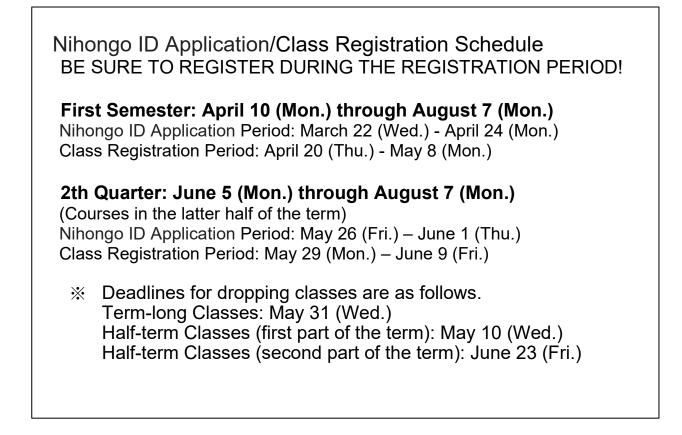
Table of Contents

1. Nihongo ID Application/Class Registration	1
2. Notes on Attending Class	4
3. Orientation video.	5
4. Level and Subject Codes	6
5. Grading and Progression System	7
6. Eligibility for Classes	8
7. Subjects and Timetable by level	9
Level 1 (Beginning)	9
Level 2 (Basic)	10
Level 3 (Pre-Intermediate)	11
Level 4 (Intermidiate)	12
Level 5 (Upper-Intermediate)	13
Level 6 (Advanced)	14
Level 0 \sim 6 Co-Learning Seminar List	15
8. Class Schedule by level	16
9. Contact Information	
10. Kawauchi Campus Map	20
11. Classroom Locations	21

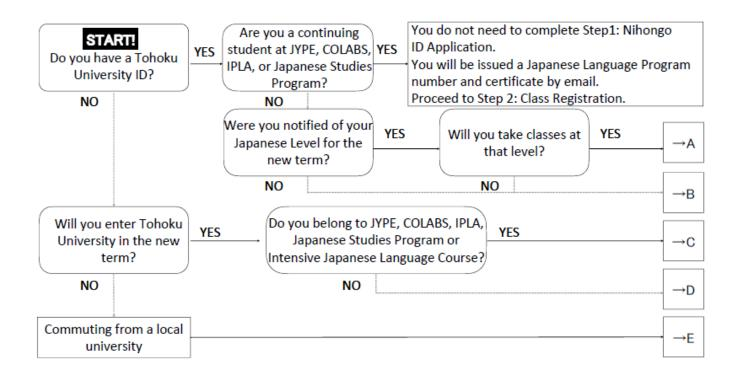
Both online and in-person classes for the Japanese Language Program at Kawauchi use Google Classroom.



The schedule may change due to the novel coronavirus pandemic. We ask for your understanding and cooperation.



1. Nihongo ID Application/Class Registration



※ You must submit an application even if you applied during the previous term! You cannot use your Nihongo ID from the previous term

Step 1 : Nihongo ID Application

March 22 (Wed.) - April 24 (Mon.) (Courses in the latter half of the term: May 26 (Fri.) – June 1 (Thu.)) PT=Placement test

*It may take a few days to issue the Japanese language program ID and level certificate. Please acquire them well before the deadline.

A (enrolled at TU, have an assigned Japanese level, will not take the PT): (1) Log in to the academic affairs system from the on-campus network to apply for a Nihongo ID.

URL: <u>https://jlpk.bureau.tohoku.ac.jp/entry/</u>

*Please be sure to register your Nihongo ID from the previous term and password with the system.

- (2) You will receive a Nihongo ID and Excel file by email. The Excel file is for those who are taking the placement test, so you need not submit it.
- (3) Later, you will be sent a certificate showing your Japanese level for the new term.
- (4) After the term starts, please perform Step 2.

B-1 (enrolled at TU, beginner, will not take the PT):

(1) Log in to the academic affairs system from the on-campus network to apply for a Nihongo ID.

URL: https://jlpk.bureau.tohoku.ac.jp/entry/

*Please be sure to choose "beginner" at the question 12 on the system.

- (2) You will receive a Nihongo ID by email. Please complete the preparatory assignment on the website below before the start of classes.
 - URL: <u>http://www.he.tohoku.ac.jp/SJLE/kana/</u>
- (3) Later, you will receive a Level 1 (beginner) certificate by email.
- (4) After the term starts, please perform Step 2.

B-2 (enrolled at TU, studied Japanese before, will take the PT):

(1) Log in to the academic affairs system from the on-campus network to apply for a Nihongo ID.

URL: https://jlpk.bureau.tohoku.ac.jp/entry/

- * If you have a Nihongo ID and password from the previous term, please be sure to register them with the system.
- (2) You will receive a Nihongo ID and Excel file by email. You will also be provided a link to information on the placement test.
- (3) Take the online placement test.
- (4) Enter your test results in the Excel file and send it to the provided email address.
- (5) You will be sent a certificate showing your Japanese level. If you were notified of a level for the new term, but also have a level determined by your test result, your level will be whichever is higher.
- (6) After the term starts, please perform Step 2.

C-1 (not yet enrolled at TU, beginner, participating in the above programs, will not take the PT):

(1) You will receive a Nihongo ID by email. Please complete the preparatory assignment on the website below before the start of classes.

URL: <u>http://www.he.tohoku.ac.jp/SJLE/kana/</u>

(2) Later, you will receive a Level 1 (beginner) certificate by email.

(3) After entering TU, please perform Step 2.

C-2 (not yet enrolled at TU, studied Japanese before, participating in the above programs, will take the PT):

(1) You will receive a Nihongo ID and Excel file by email. You will also be provided a link to information on the placement test.

- (2) Take the online placement test.
- (3) Enter your test results on the Excel file and send it to the provided email address.
- (4) You will be sent a certificate showing your Japanese level.

(5) After entering TU, please perform Step 2.

D-1 (not yet enrolled at TU, beginner, general, will not take the PT):

(1) After entering TU, log in to the academic affairs system from the on-campus network to apply for a Nihongo ID.

URL: https://jlpk.bureau.tohoku.ac.jp/entry/

*Please be sure to choose "beginner" at the question 12 on the system.

- (2) You will receive a Nihongo ID by email. Please complete the preparatory assignment on the website below before the start of classes.
 - URL: http://www.he.tohoku.ac.jp/SJLE/kana/
- (3) Later, you will receive a Level 1 (beginner) certificate by email.
- (4) Please perform Step 2.

D-2 (not yet enrolled at TU, studied Japanese before, general, will take the PT):

(1) After entering TU, log in to the academic affairs system from the on-campus network to apply for a Nihongo ID.

URL: https://jlpk.bureau.tohoku.ac.jp/entry/

- (2) You will receive a Nihongo ID and Excel file by email. You will also be provided a link to information on the placement test.
- (3) Take the online placement test.
- (4) Enter your test results in the Excel file and send it to the provided email address.
- (5) You will be sent a certificate showing your Japanese level.
- (6) Please perform Step 2.

E (not affiliated with TU, will take the PT):

(1) Send an email to the below address, informing us of your desire to take classes in the Japanese Language Program.

Address: jlpk@g-mail.tohoku-university.jp

*If you are unable to create a Tohoku University ID (Tohoku University email address), you will not be able to take online classes.

(2) You will receive a survey by email.

(3) Enter your answers on the survey form and return it by email.

(4) You will receive a Nihongo ID and Excel file by email. You will also be provided a link to information on the placement test.

(5) Take the online placement test.

(6) Enter your test results on the Excel file and send it to the provided email address.

(7) If you are rated Level 2 (basic) or higher, you will be issued a Nihongo ID and certificate by email.

(8) Please perform Step 2.

Attending Classes

April 10 (Mon) – (Courses in the latter half of the term: June 5 (Mon.) –)

(1) Please look at the timetable and syllabus for your level and choose the classes you will take. URL: http://www.he.tohoku.ac.jp/SJLE/syllabi/

Please check the class code on the HP and register for Google Classroom.

URL:<u>http://www.he.tohoku.ac.jp/SJLE/JLPK/classroomcode.pdf</u>

(2) Please join classes suitable for your level. Please show your certificate and ask for the instructor's permission.

*Class sizes are limited. Students will be accepted on a first-come basis.

*Some classes preferentially accept students from certain programs.

*If you decide not to take a class, please contact your instructor immediately and withdraw from Google Classroom.

Step 2: Class Registration

May 11 (Thu.) - May 25 (Thu.)

(Courses in the latter half of the term: May 29 (Mon.) – June 9 (Fri.))

Log in to the academic affairs system and register your classes using the class registration screen. Academic affairs system : https://jlpk.bureau.tohoku.ac.jp/student/login.php

- X You will only be able to register only classes for which you have received permission from the instructors.
- ※ IPLA students will be informed about registration in a separate email. Do NOT register with the above system.

	JLP course code
Level 1 (Beginner)	M100
Level 2 (Basic)	C250b/c, R250a/b, K250b/c
Level 3 (Pre-intermediate)	A350, C350-R/W, C350-L/S, K350
Level 4 (Intermediate)	BJ480 (Intensive class)
Level 5 (Upper-Intermediate)	HS500 (Intensive class)

*Courses in the latter half of the term

2. Notes on Attending Class

- 1. Be sure to register for classes. If you do not, you will not be able to take classes offered by this program.
- You cannot register for classes after the deadline (May 25(Thu.)).
 The deadline to register for classes taught in the latter half of the term is June 9(Fri.).
- 3. Students enrolled at universities in and around Sendai are eligible to take classes. Relatives etc. of international students are not eligible to attend classes.
 - Those enrolled in universities other than Tohoku University are eligible to take classes if they are Level 2 or higher.
- 4. Read the syllabus before registering for classes to learn about class goals, content, and how performance is evaluated.

Syllabus: <u>http://www.he.tohoku.ac.jp/SJLE/syllabi/</u> (after May 22)

- 5. Please purchase your textbooks at the bookstore in the Kawauchi Campus Welfare Facilities (see B01 in the Kawauchi Campus Map). Using copied textbooks (paper photocopies, or digital copies downloaded from the Internet) in class is forbidden. Students using such copies will not be permitted to attend class. Making illegal copies of copyrighted materials is forbidden under Japanese law.
- 6. Class sizes are limited. Students will be accepted on a first-come basis, so you may not be able to take all your first-choice classes.

Intensive Learning Classes up to Pre-intermediate (excluding H150), NS060	Limit: 10
C100, C110, C120, M100, H150, LJ100, C200, C210, C220, , MM300, CC420, FT400, LC420, SC420, CP520, DU500, PC520, JC520, JL500, JM500, ML500, FM520, PW500, HS500, GC680, IC600, MH600, AD000	Limit: 15
K100, C320, C420, BJ480	Limit: 20
Other	Limit: 25

- 7. If you must be absent from class, inform the instructor directly or via a classmate. If you do not attend at least two-thirds of the total number of classes, you will receive a "D" (fail).
- 8. Failure to follow the above rules may result in losing eligibility to attend classes in this program.

3. Orientation video

The video below contains instructions to guide you through enrollment, from applying for a Nihongo ID to class registration. Please watch it.

http://www.he.tohoku.ac.jp/SJLE/video/

Level and Subject Codes 4.

1. Japanese levels are numbered 1 through 6. Attainment goals are shown in the below table.

	Attainment Goals								
		CEFR/JFS	JLPT						
Level 1 (Beginner)	Students will acquire conversation, reading, and writing abilities necessary for daily life.	A1	N5						
Level 2 (Basic)	Students will acquire speaking, listening, reading, and writing abilities for a variety of everyday situations.	Students will acquire speaking, listening, reading, and writing abilities for A21 N/							
Level 3 (Pre- intermediate)	Students will acquire basic Japanese skills needed for student life and attending university classes in Japan.	A2.2	N3						
Level 4 (Intermediate)	Students will acquire skills needed to read articles and essays on familiar topics of interest and write simple reports. They will also learn to listen to lectures and express their own opinions in Japanese.		N2						
Level 5 (Upper- Intermediate)	Students will acquire Japanese skills needed to read academic texts, write reports, listen to lectures, and make presentations.	B2	N1						
Level 6 (Advanced)	Students will acquire Japanese skills needed to understand specialized academic texts, write reports, listen to lectures related to their majors, and give seminar presentations.	C1							

CEFR: Common European Framework of Reference for Languages JFS: JF Standard for Japanese-Language Education

JLPT: Japanese Language Proficiency Test

K (Kanji/Vocabulary) Learn kanji and its related vocabulary.

2. Please see below for an explanation of Subject Codes.

	B 1	0	0		
Abbreviated Clas C(Comprehensive Japanese)	s Subject Learn grammar and vocabulary according to the students' level, extend "listening" "talking" "reading" "writing" skills, and comprehensively acquire Japanese	Japane	se Level		
B (Basic Japanese	language proficiency necessary for student life in Japan. Learn elementary conversational skills needed for	(Lev	els 1-6)	Pric	ority/Exclusive Program
for Business Communication)	various aspects of everyday life in Japan, and simple expressions used in business.			0	No Priority/ Non- exclusive
G (Grammar) L (Listening Comprehension)	Study grammar, build fundamental Japanese skills. Acquire listening skills necessary for student life, such as listening to lectures, understanding explanations, and so on.			1 2 5 6	JYPE/COLABS IPLA Intensive Japanese Language Program Japanese Language &
S (Speaking/ Conversation)	Acquire speaking skills necessary to student life, learn to make oral presentations.			7	Culture Study Program GPEM DATEntre
R (Reading Comprehension)	Acquire fundamental reading comprehension skills necessary to read specialized/academic texts.			9	(Employment Support Program) General Education
W (Writing/ Composition)	Acquire fundamental writing skills necessary to write research plans, research papers, etc.			5	
A(Applicative Practice)	Acquire the ability to apply the Japanese language.				
H (Hiragana/Katakana)	Learn hiragana and katakana syllabaries.				

5. Grading and Progression System

1	1. The grading scale for this program is as follows.					
	AA	Particularly excellent (90-100 points).				
	А	Excellent (80-89 points).				
	В	Good (70-79 points).				
	С	Passed (60-69 points).				
	D	Failed (0-59 points).				
	E	Withdrew from the class.				

X You will be notified of your grades at the end of each term.

- If you wish to withdraw from a class, contact the class's instructor. JYPE, COLABS, and IPLA students should contact the Student Exchange Division. If you stop attending class without withdrawing, you will receive a "D."
- Deadlines for dropping classes are as follows. Term-long Classes: May 31
 Half-term Classes (first part of the term): May 10
 Half-term Classes (second part of the term): June 23
- X You will also receive a "D" if you do not attend at least two-thirds of the total number of classes.
- If you require a certificate (Seiseki Shoumeisho), please ask for it at the International Education Section of the Student Exchange Division (p.19).
- In general, only JYPE, COLABS, and IPLA students receive credit for classes registered in the Japanese Language Program; other students will not receive credit. However, some departments may approve credits for these classes. For details, inquire with the relevant staff at your department.

2. This program's progression system is as follows.

JYPE(Level 1-2), COLABS(Level 1-2), and IPLA(Level 1-2) Students

If you obtain a C or better, and your credits are approved, you may proceed to the next difficulty level the following term.

Students in Intensive Learning Classes

If you obtain a grade of "A" or better in C150 or C250, you may take classes that are one difficulty level higher than your current level in the second half of the term. If you obtain a grade of "B" or "C" in C150 or C250, you may proceed to the next "Tentative" difficulty level in the second half of the term.

Other students

If you fulfill the conditions indicated on the table below, you may proceed to the next difficulty level the following term without taking a placement test.

Current Term	Conditions	Following Term
Level 1	Obtain an "AA" or "A" grade in C1.	→Level 2
Level 2	Obtain an "AA" or "A" grade in C2.	→Level 3
Level 3	 Obtain an "AA" or "A" grade in C3 or C4. Obtain 2 "AA" or "A" grades in both C-L/S and C-R/W or in one of the two and another in a Level 3 or 4 course. ^{**1} 	\rightarrow Level 4
Level 4	or 3. Obtain more than 3 "AA" or "A" grades in Level 3 or 4 courses other than C3, C4, L/S or R/W. ^{%1 %2}	\rightarrow Level 5
Level 5	 Obtain 2 "AA" or "A" grades in both C5 and another level 5 course, ^{*1} or Obtain more than 3 "AA" or "A" grades in level 5 courses other than C5. ^{*1} *2 	\rightarrow Level 6

^{*1} Except the grades of Kanji classes

^{**2} Obtaining 2 "B" grades is considered equal to obtaining an "A"

6. Eligibility for Classes

Classes that can be taken at each level are as follows.

- If your level is marked "Tentative," you may register for classes both at your tentative level, and one level below. (E.g. if you are "Level 4 (Tentative)," you may register for both Level 4 and Level 3 classes at the same time.)
- * Those JYPE, COLABS, or IPLA student who are judged to be "Tentative" 2, 3, or 4 level have to decide whether to enroll in classes EITHER in your tentative level OR one level below. You cannot register for classes both at your tentative level and one level below at the same time (for example, if you are "Level 4 (tentative)," you must choose whether to register for Level 3 classes or Level 4 classes). Those JYPE, COLABS, or IPLA student who are judged to be "Tentative" 5 or 6 level may enroll in classes in your tentative level and those one level below simultaneously (for example, if you are "Level 6 (tentative), you may enroll in Level 5 classes and Level 6 classes simultaneously).

	Levels	;	Comprehensive	Listening	Speaking	Reading	Writing	Application/ Practical	Kana	Miscellaneous
1	(Tentative)		C100, C110ab, C120, C150ab, M100			R150ab		A150ab*	H150ab	AD000, LJ100
2	2 (Ten	ive)	C200, C210ab, C220, C250a, C250bc			R250ab		A250a, A250bc*		AD000, LJ100
3	(Tentative)	3 (Tentative)	C320, C310-L/S, C310-R/W, C350-L/S, C350-R/W	L300	S300	R300	W300	A350		AD000, LJ100, MM300
4	4 (T	(1	C420, C410-L/S, C410-R/W	L400	S400	R400	W400			AD000, MM300, BJ480, CC420, FT400, LC420, SC420, DU500, NS060*
5	(Tentative)	5 (Tentative)	C500	L500	S590	R500	W500			AD000, MM300, BJ480, CC420, FT400, LC420, SC420, CP520, DU500, PC520, JC520, JL500, JM500, ML500, FM520, PW500, CL500, HS500, NS060*
6	6 (Tei			L690	S690	R690	W690			AD000, MM300, CP520, DU500, PC520 JC520, JL500, JM500, ML500, FM520, PW500, CL500, HS500, GC680, IC600, MH600, NS060*

- 1. Classes marked with an asterisk (*) are exclusively for that program's students. Students from other programs cannot take those classes.
- 2. You cannot take 2 or more classes whose codes begin with the same letter (e.g. C210 and C220, R400 and R500 etc.). Also, you cannot simultaneously take C classes with C-L/S or C-R/W classes (However, we recommend taking C-L/S and C-R/W simultaneously. you can simultaneously take C-L/S with S or L classes, and C-R/W with R or W classes).
- C-R/W with R or W classes). 3. You must attend every session of class even if the class meets two or more times each week.
- 4. If you are a JYPE, COLABS, or IPLA student continuing from the previous term, and your certificate is marked "J only" (E.g. J3only, J2only, etc.) you may register only for the designated "Japanese" classes in your exchange program and a Kanji class.

Kanji

K1

K2

K3

K4

K5

Level

Kanji

K100, K150ab

K200, K250a,

K300, K350

K250bc

K400

K500

- 5. If a two-letter code appears in the "Other" section, the class is a seminar. These are International Colearning Seminars, except for classes marked BJ, CL, HS, and NS International and Japanese students take International Co-learning Seminars together. They participate in discussions and cooperative projects to deepen their intercultural understanding. Special auditing students, non-degree students, undergraduate students, and graduate students can receive credit for International Co-learning Seminars if they register them as General Education subjects. For further details, inquire with your department's Academic Affairs Section.
- 6. For kanji classes, please select just one class at your designated level, or one level below or above that level. However, if the instructor does not give permission, you cannot take the class.

8

7. Subjects and Timetable by Level

Level 1(Beginning)

Course Title	JLP course code	Class	Schedule	Notes
	C100		Wed 5-6 • Fri 5-6	Online classes will continue even if in- person classes are held.
		а	Mon 1-2 ⋅ Wed 1-2	
Beginning Comprehensive	C110	b	Mon 1-2 · Wed 1-2	a, b will provide same contents.
Japanese	C120		Wed 1-2 · Fri 1-2	
Minimal Japanese	M100		Tue 4-5 · Thu 4-5	
	K100		Mon 3 · Wed 3	
Beginning Japanese Kanji/Vocabulary				

Co-learning Seminar Course Title	JLP course code	Schedule	General Education Course Code / Notes

*IJLC Students →Intensive Japanese Language Course Students

* Google Classroom codes: http://www.he.tohoku.ac.jp/SJLE/JLPK/classroomcode.pdf

Timetable(1)

	1	2	3	4	5	6
	8:50-	10:30-	13:00-	14:40-	16:20-	18:00-
	10:20	12:00	14:30	16:10	17:50	19:30
	C110a Ms	. Azumi	K100 Ms.			
	C110b Ms	. Yan	Ohori			
Mon						
_						
Tue				M100 Ms.	Mikoda	
	C110- M-	Cald			C100 Ma	Llaui
	C110a Ms				C100 Ms.	Usui
Wed	C110b Ms	. Usui	K100 Ms.			
	C120 Ms.	Backley	Usui			
Thu				M100 Ms.	Suzuki	
	0400 M					
	C120 Ms.	Uchiyama			C100	
Fri					Ms. Miyu T	Takahashi

Timetable(2): H150

3days intensive course to master Hiragana and Katakana

	Class	1 8:50 ~ 10:20	2 10:30 ~ 12:00	3 13:00 ~ 14:30
Apr. 10	а	Ms. Mis	shima	Ms. Azumi
Mon	b	Ms. Su	ızuki	Ms. Mishima
Apr.	а	Ms. Kashiwagi		Ms. Saito
11 Tue	b	Ms. Kil	kuchi	Ms. Yokosawa
Apr. 13 Thu	а	Ms. Moriwaki		Ms. Sugaya
	b	Ms. Sh	ukuri	Ms. Kikuchi

* Co-learning Seminar(p.15)

Level 2(Basic)

Course Title	JLP course code	Class	Schedule	Notes
	C200		Mon 5-6 · Thu 5-6	Online classes will continue even if in-person classes are held
	C210	а	Mon 1-2 ⋅ Wed 1-2	a and b will provide some contents
	0210	b	Mon 1-2 · Wed 1-2	a and b will provide same contents.
	C220		Wed 1-2 · Fri 1-2	
Basic Comprehensive Japanese				
Basic Japanese Reading Comprehension				
Basic Japanese Applicative Practice				
	K200		Mon 3 · Thu 3	
Basic Japanese Kanji/Vocabulary				

Co-learning Seminar Course Title	JLP course code	Schedule	General Education Course Code / Notes

*IJLC Students →Intensive Japanese Language Course Students

* Google Classroom codes: <u>http://www.he.tohoku.ac.jp/SJLE/JLPK/classroomcode.pdf</u>

Timetable

	1	2	3	4	5	6
	8 : 50-10 : 20	10:30-12:00	13:00-14:30	14:40-16:10	16 : 20-17 : 50	18:00-19:30
	C210a Mr. Choi		K200 Mr. Choi			
	C210b Ms. Mikoda	а				
Mon.					C200 Mr. Choi	
_						
Tue.						
	0040- M- 0	•				
Wad	C210a Ms. Suzuki					
Wed.	C210b Ms. Miyu T					
	C220 Ms. Kashiwa	agi	K200 Ms. Azumi			
			KZUU IVIS. AZUITII			
Thu.					C200 Ms. Mikoda	
mu.						
	C220 Ms. Backley	,				
F :						
Fri.						
			1			
×		Seminar(n 1E)				

: Co-learning Seminar(p.15)

Level 3 (Pre- Intermediate)

Course Title	JLP course code	Schedule	Notes
Pre-Intermediate Comprehensive Japanese	C320	Wed 1-2 · Fri 1-2	
Pre-Intermediate Comprehensive Japanese	C310-R/W	Wed 1-2	
(Reading/Writing)			
Pre-Intermediate Comprehensive Japanese	C310-L/S	Mon 1-2	
(Listening/Speaking)			
Pre-Intermediate Japanese Listening Comprehension	L300	Fri 5	Online classes will continue even if in-person classes are held
Pre-Intermediate Japanese Speaking/Conversation	S300	Thu 4	
Pre-Intermediate Japanese Reding Comprehension	R300	Tue 2	
Pre-Intermediate Japanese Writing/Composition	W300	Tue 4	
Pre-Intermediate Japanese Applicative			
Practice			
Pre-Intermediate Japanese Kanji/Vocabulary	K300	Tue 3 · Fri 3	
. , , , ,			

Co-learning Seminar Course Title	JLP course code	Schedule	General Education Course Code / Notes

* Google Classroom codes: <u>http://www.he.tohoku.ac.jp/SJLE/JLPK/classroomcode.pdf</u>

Timetable

	1	2	3	4	5	6
	8 : 50-10 : 20	10:30-12:00	13:00-14:30	14:40-16:10	16 : 20-17 : 50	18:00-19:30
	C310-L/S Ms. Y	okosawa				
Mon.						
				W300 Ms.		
Tue.			K300	Azumi		
Tue.		R300	Ms. Backley			
		Mr. Uehara				
Wed.	C310-R/W Ms. N	Vishima				
weu.	C320 Ms. Azum	i				
				S300		
Thu.				Ms. Shukuri		
Fri.	C320 Ms. Usui		K300 Ms.		L300	
			Sawabe		Ms. Azumi	

: Co-learning Seminar(p.15)

Level 4 (Intermediate)

Course Title	JLP course code	Schedule	Notes
Intermediate Comprehensive Japanese	C420	Wed 1-2 · Fri 1-2	
Intermediate Comprehensive Japanese (Reading/Writing)	C410-R/W	Wed 1-2	
Intermediate Comprehensive Japanese (Listening/Speaking)	C410-L/S	Mon 1-2	
Intermediate Japanese Listening Comprehension	L400	Fri 5	Online classes will continue even if in-person classes are held
Intermediate Japanese Speaking/Conversation	S400	Thu 4	
Intermediate Japanese Reading Comprehension	R400	Mon 4	
Intermediate Japanese Writing/Composition	W400	Tue 1	
Intermediate Japanese Kanji/Vocabulary	K400	Tue 3 · Thu 3	

Intermediate Co-learning Seminar Course Title	JLP course code	Schedule	General Education Course Code / Notes

* Google Classroom codes: <u>http://www.he.tohoku.ac.jp/SJLE/JLPK/classroomcode.pdf</u>

Timetable

111100		1							
	1 8:50-10:20	2 10:30-12:00	3 13:00-14:30	4 14:40-16:10	5 16:20-17:50	6 18:00-19:30			
Mon.	C410-L/S Mr. Mori			R400 Mr. Mori					
Tue.	W400 Ms. Akiko Takahashi		K400 Ms. Mikoda						
Wed.	C410-R/W Ms. Ohori C420 Ms. Sawabe								
Thu.			K400 Ms. Hayashi	S400 Mr. Choi					
Fri.	C420 Mr. Choi				L400 Ms.Shukuri				
*	* : Co-learning Seminar(p.15)								

Level 5 (Upper-Intermediate)

Course Title	JLP course code	Schedule	Notes
Upper-Intermediate Comprehensive Japanese	C500	Fri 1-2	
Upper-Intermediate Japanese Listening Comprehension	L500	Fri 5	Online classes will continue even if in- person classes are held
Upper-Intermediate Japanese Reading Comprehension	R500	Tue 3	
Upper-Intermediate Japanese Writing/Composition	W500	Tue 4	
Upper-Intermediate Japanese Kanji/Vocabulary	K500	Thu 2	
Upper-Intermediate Japanese Culture Seminar: Japanese Classical Literature	CL500	Wed 4	

Upper-Intermediate Co-learning Seminar Course Title	JLP course code	Schedule	General Education Course Code / Notes

*In addition to the above classes, you can take Level 4 Co-learning Seminar classes. (p. 15) * Google Classroom codes: <u>http://www.he.tohoku.ac.jp/SJLE/JLPK/classroomcode.pdf</u>

Timetable

	1 8:50-10:20	2 10:30-12:00	3 13:00-14:30	4 14:40-16:10	5 16:20-17:50	6 18 : 00-19 : 30
Mon.						
Tue.			R500 Mr. Nakamura	W500 Ms. Sato		
Wed.				CL500 Ms. Sato		
Thu.		K500 Ms. Hayashi				
Fri. ※	C500 Ms. Mikoda : Co-learning Se				L500 Mr. Ichinose	

Level 6 (Advanced)

Course Title	JLP course code	Schedule	Notes

Advanced Co-learning Seminar Course Title	JLP course code	Schedule	General Education Course Code / Notes

*In addition to the above classes, you can take Level 5 Co-learning Seminar classes. (p. 15)

* Google Classroom codes: <u>http://www.he.tohoku.ac.jp/SJLE/JLPK/classroomcode.pdf</u>

Timetable

1 11 10 4						
	1 8:50-10:20	2 10:30-12:00	3 13:00-14:30	4 14:40-16:10	5 16:20-17:50	6 18:00-19:30
Mon.						
Tue.						
Wed.						
Thu.						
Fri.						
×	· Co-learr	ning Seminar (p.15)			

: Co-learning Seminar (p.15)

Level 0~6 Co-Learning Seminar List

Co-learning Seminars: International and Japanese students take International Co-learning Seminars together. They participate in discussions and cooperative projects to deepen their intercultural understanding.

Course Title	JLP course code	The course	Recommended Level: ◎ Available Level: ○					
	JEI COUISE COUE	schedule	1	2	3	4	5	6
Beginner Aikido learning with Japanese students	AD000	Thu 3	Ø	Ø	Ø	Ø	Ø	Ø
Learning Japanese Culture through Comedy	LJ100	Wed 5	Ø	Ø	Ø			
Multimedia Based Introduction of culture and Intercultural understanding	MM300	Wed 4			Ø	Ø	Ø	Ø
Improving Japanese communication skills through project-based learning on issues in the world and Japan	CC420	Wed 2				Ø	Ø	
Funny Talks and Language	FT400	Mon 2				Ø	Ø	
Unique Aspects of Japanese Language and Culture	LC420	Wed 3				Ø	Ø	
Seeing Home Country and Area from Japan	SC420	Fri 4				Ø	Ø	
Collaborative Project	CP520	Thu 2					0	O
Deepening one's understanding of oneself and others	DU500	Wed 5				0	Ø	Ø
Participate in local community activities in Sendai and interact with a diverse range of people!	PC520	Mon 5					Ø	Ø
Japanese Culture and Communication	JC520	Tue 3					0	Ø
Japanese Language in Contrast	JL500	Wed 2					Ø	Ø
Japanese Language and Culture in Movies	JM500	Tue 4					Ø	Ø
Japanese Modern Literature	ML500	Thu 4					Ø	Ø
Learn about Japanese fermented food and consider the overseas expansion of Sendai Miso	FM520	Mon 3					Ø	0
Playback Theater Workshop: basic	PW500	Mon 2					Ø	Ø
Global Communication	GC680	Mon 5						Ø
Intercultural Communication Studies: Basics	IC600	Tue 1						Ø
Intellectual History of Modern Japan	MH600	Fri 2						Ø

<u>Special auditing students, non-degree students, undergraduate students, and graduate students can</u> receive credit for International Co-learning Seminars if they register them as General Education subjects. For further details, inquire with your department's Academic Affairs Section.

8. Class Schedule by level

	April	May	June	July	August
C100	4/12			7/21	
C110a/b	4/12			7/24	
C120	4/12			7/21	
C150a/b	4/14		6/5		
M 100			6/6	7/20	
R150a/b	4/14		6/2		
A150a/b	4/17		6/5		
H150a/b	4/10 • 11 • 13				
K100	4/12			7/19	
K150a/b	4/17		6/5		
AD000	4/13	; ;			
LJ100	4/12		3		8/2

Level 1

Level 2

	April	May	June	July August
C200	4/10			7/20
C210a/b	4/12			7/24
C220	4/12			7/21
C250a	4/13		6/1	
C250b/c			6/8	7/24
R250a/b			6/9	7/25
A250a	4/18		— 5/30	
A250b/c			6/12	7/24
K200	4/13			7/20
K250a	4/13		6/1	
K250b/c			6/8	7/31
AD000	4/13			8/1
LJ100	4/12			8/2

Level 3

	April	May	June	July Augu
C320	4/14			8/2
C310-R/W	4/12			7/19
C350-R/W			6/9	7/25
C310-L/S	4/17			7/24
C350-L/S			6/8	7/31
L300	4/21	:		7/28
S300	4/13			7/20
R300	4/11	<u> </u>		7/11
W300	4/18			7/18
A350			6/6	7/18
K300	4/11			7/14
K350			6/5	7/24
AD000	4/13			8/
LJ100	4/12			8/2
M M 300	4/12			- 8/2

Level 4

	April	May	June	July	August
C420	4/12			7/21	
C410-R/W	4/12	}		7/19	
C410-L/S	4/17	2		7/24	
L400	4/14	}		7/21	
S400	4/13	8		7/20	
R400	4/10	; ;		7/10	
W400	4/11	8			
K400	4/13	}		7/18	
BJ480			Intensive Course : Aug	. 10th, 14th, 15th, and 1	L6th
CC420	4/12	}			- 8/2
FT400	4/10			7/24	
LC420	4/12	}			- 8/2
SC420	4/14			7/28	
AD000	4/13				- 8/1
MM300	4/12	8			- 8/2
NS060	4/12	}			- 8/2

Level 5	April	May	June	July	August
C500	4/14	1		7/21	
L500	4/14	}		7/21	
R500	4/11			7/11	
S590	4/13	2			8/3
W500	4/11			7/11	
K500	4/13) }		7/20	
CL500	4/12			7/19	
HS500			Intensive Course : A	ug. 21st, 22nd, 23rd, a	nd 24th
CP520	4/13	}			8/1
DU500	4/12	1			8/2
PC520	4/10			7/24	
JC520	4/11	{		7/18	
JL500	4/12	}		1	8/2
JM 500	4/11	<u> </u> 		7/18	
ML500	4/13				8/3
FM 520	4/10	<u> </u> }		7/24	
PW500	4/10	{ {		7/24	
AD000	4/13	{			8/1
MM300	4/12	}			8/2
NS060	4/12				

Level 6

	April	May	June	July	August
L690	4/11		2\$ }	7/25	
S690	4/13	}			
R690	4/11			7/25	
W690	4/13				
GC680	4/10			7/24	
IC600	4/11			7/18	
MH600	4/14			7/28	3
AD000	4/13				8/1
MM300	4/12				8/2
NS060	4/12				- 8/2

9. Contact Information

Frequently Asked Questions are summarized below. Please check them before making inquiries. <u>http://www.he.tohoku.ac.jp/SJLE/FAQ-e.pdf</u>

Inquiries about Japanese Classes

If you don't know which classes to register, or have problems with your classes, please ask your program coordinator. Please send an inquiry by email first. If you need to meet in person, please make an appointment by email.

Program Name	Coordinator (upper row : main coordinator in charge)	Department/Email Address
Japanese Language	Associate Professor Wataru NAKAMURA	Kawauchi Kita Campus, Kawakita Joint Building 523 Email: wataru.nakamura.a8 * tohoku.ac.jp
Program in general	Professor Natsue SUGAYA	Kawauchi Kita Campus, Kawakita Joint Building 522 Email: natsue.sugaya.e1 * tohoku.ac.jp
JYPE	Professor Natsue SUGAYA	Kawauchi Kita Campus, Kawakita Joint Building 522 Email: natsue.sugaya.e1 * tohoku.ac.jp
COLABS	Associate Professor Masako HAYASHI	Kawauchi Kita Campus, Kawakita Joint Building 519 Email: masako.hayashi.c5 * tohoku.ac.jp
IPLA	Senior Assistant Professor Yukiko SHUKURI	Kawauchi Kita Campus, Kawakita Joint Building 518 Email: yukiko.shukuri.a5 * tohoku.ac.jp
	Associate Professor Yuko SAWABE	Kawauchi Kita Campus, Kawakita Joint Building 521 Email: yuko.sawabe.b8 * tohoku.ac.jp
Intensive Japanese	Professor Satoshi UEHARA	Kawauchi Kita Campus, Kawakita Joint Building 520 Email: uehara * he.tohoku.ac.jp
Language Program	Senior Assistant Professor Yukiko SHUKURI	Kawauchi Kita Campus, Kawakita Joint Building 518 Email: yukiko.shukuri.a5 * tohoku.ac.jp
Japanese Studies Program	Professor Natsue SUGAYA	Kawauchi Kita Campus, Kawakita Joint Building 522 Email: natsue.sugaya.e1 * tohoku.ac.jp

* The location of the Kawakita Joint Building is shown on A07 in the Kawauchi Campus Map.

X Replace * with @ in email addresses.

※ If you need to contact class instructors, please do so through Google Classroom.

Inquiries about Official Procedures

Student Exchange Division, International Education Section Kawauchi Kita Campus Education and Student Support Center, 2F (See A01 in the Kawauchi Campus Map) Email: sed2*grp.tohoku.ac.jp

(Nihongo ID application, class registration, placement test, etc.)

Japanese Language Program at Kawauchi

Kawauchi Kita Campus International Exchange Building 1F R113 (see A12 in the Kawauchi Campus Map) Email: adm-jlpk*g-mail.tohoku-university.jp

Note: 1. Replace * with @ in email addresses

2. We cannot respond to inquiries on weekends or holidays.

3. We do not issue hours certificates.

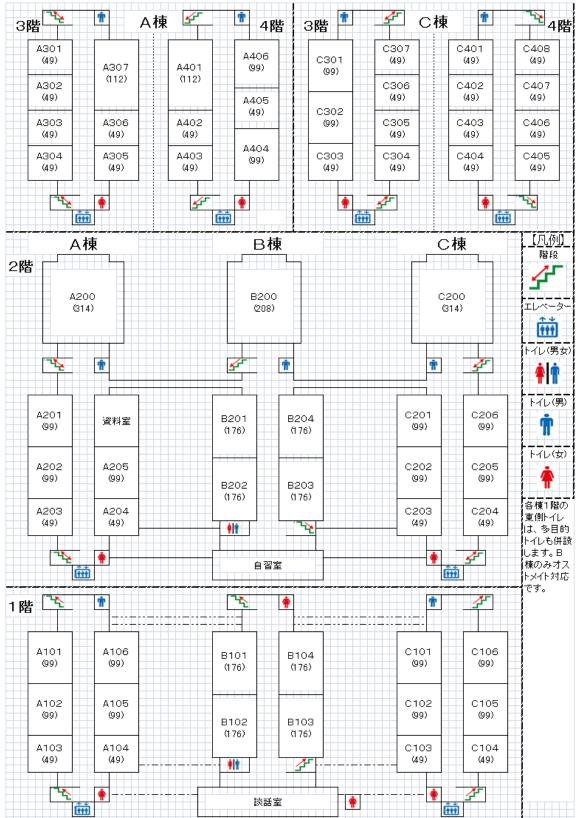
10. Kawauchi Campus Map



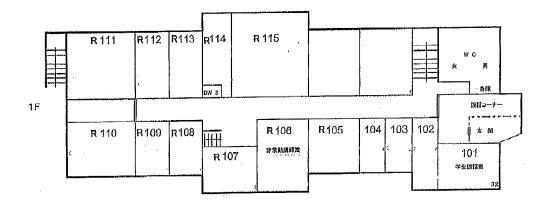
A 13 学生相談所 University Counseling Cente

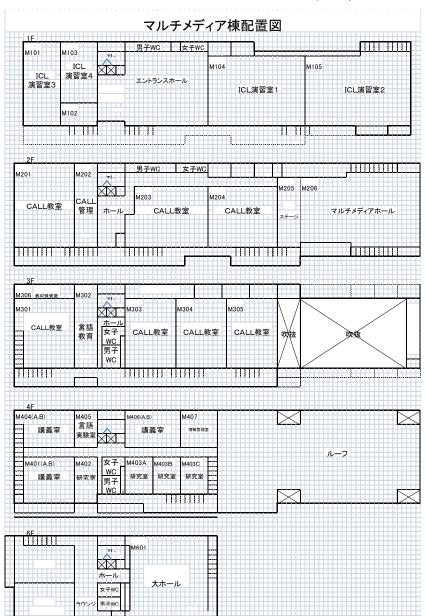
11. Classroom Locations

A, B, and C Classrooms (A02, A03, A04)



International Exchange Building (A12)





Multimedia Education and Research Complex (A05